Thoughts on PBB TE based Port Extension

Joe Pelissier br-pelissier-PBBTEPortExtenderThoughts-0711

Thoughts

 Paul Bottorff, et. al, have proposed a new direction for Port Extension utilizing PBB TE technology

Hoping to increase the likelihood of success of the project

It is a good thing to reuse technology when possible

However:

How much is really reused?

How much is new and needs to be defined?

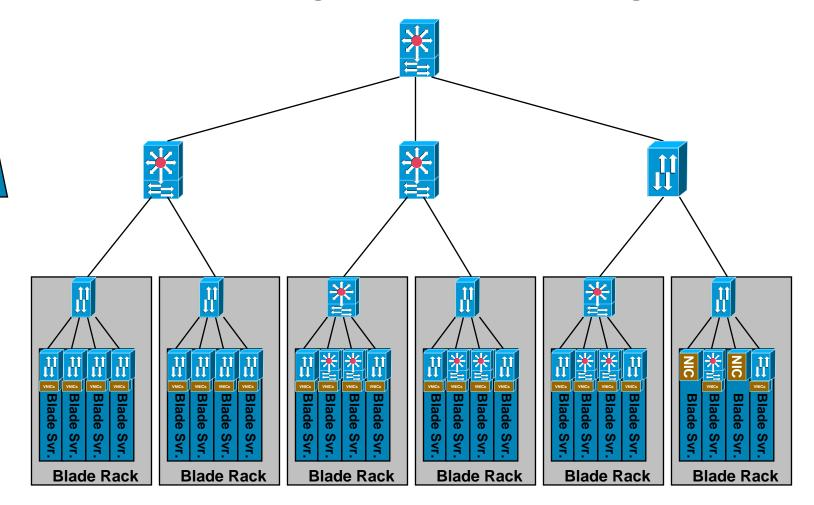
Other important considerations:

Keep it simple

Avoid features creep

The Port Extension Environment

Port Extension targeted at the "near edge"



The Port Extension Environment

- Intended for use at or near the edge of the network
- The goal is to reduce the number of bridges in the network by collapsing layers into a single Extended Bridge
- The requirements in this neighborhood are extremely modest

It seems counter-intuitive to "simplify" the network by replacing the existing bridges with an even more sophisticated bridge

It is also clear that the modest requirements at the edge are insufficient for the core

One size does not fit all

Lacking a finite scope results in an infinite project

From the P802.1Qbh Approved Five Criteria

1. Broad Market Potential

c. Balanced costs (LAN versus attached stations)

This technology has been expressly designed for balanced costs. It is deployable with no change to existing attached stations (that is, the technology interoperates with existing NIC cards). The design of the Port Extender function has been carefully considered to keep costs constrained. This has been a high priority since it is expected that Port Extenders may well outnumber bridges in typical deployments and are likely to be integrated in with attached stations.

5. Economic Feasibility

a. Known cost factors, reliable data

Port Extenders are expected to cost less than existing bridges due to their relative simplicity (e.g. by simplifying the address table structure and eliminating many of the advanced functions typically found in the bridges that Port Extenders would replace). This is supported by experience in existing deployments of this technology. In addition, the resultant reduction in management complexity brings significant cost advantages. The Port Extender creates many lower cost Ports for every controlling bridge Port further benefiting the overall system cost. Existing experience also indicates no significant increase in the cost of the bridges that attach to the Port Extenders.

This text is also in the proposed P802.1BR PAR

Support for Provider Bridges

 During review of draft 0.2 (March, 2010), it was observed that the current approach precluded support of Provider Bridges (i.e. S-TAGs)

At that time, providing support seemed trivial

Four options considered

Do nothing

Stack S-TAGs

Create something like an S-TAG with a new Ethertype

Expand the use of the M-TAG

- During review of draft 0.4 (Aug, 2010), consensus was reached to expand use of M-TAG. Added to draft 0.5 (Oct 2010)
- In retrospect, what seemed like a trivial bonus that was almost free has generated tremendous scope confusion
- On July 18, 2011, consensus was reached in DCB to remove support for S-components to re-focus scope to the near edge

Including agreement by the original commenter

What is a PBB TE based Port Extender?

As proposed in bh-bottorff-pbbte-pe-draft-0711-v1:

It is a fully compliant TESI BEB that supports PE CSP

As currently defined in P802.1BR, a Port Extender is one of the simplest devices defined by 802.1

The PBB TE approach makes it one of the most sophisticated devices defined in 802.1

Scope appears unbounded

Therefore, every possible capability can be argued as desirable since we may need it

What is Required for a PBB TE based Port Extender?

- The proposal has many contradictions
 - e.g., TESI requires that every managed object be controllable

However, the entire basis of Port Extension is that the Port Extender is controlled by the controlling bridge *only*

PE CSP does not provide complete control of every manageable object

Paul's latest proposal suggests that PE CSP be expanded to fully control a BEB

It is highly undesirable to do so – it results in much greater and unnecessary complexity, likely reducing interoperability

 Of course, we could define a reduced functionality BEB for Port Extension

In fact, this is required to make Port Extension practical

However:

once the unneeded functionality is removed, the remaining functionality is modified to support Port Extension, the required new functionality is added,

we end up with a BEB in name only


PBB TE based Port Extender Conformance (1)

Below are the conformance pages for a B-component within a BEB:

Red indicates functionality that must be removed or is unnecessary

Yellow indicates functionality that must be changed

Hashed area indicates conformance requirements not related to the B-component in a BEB



 For reference, the conformance clause in P802.1BR for a Port Extender occupies approximately half a page

PBB TE based Port Extender Conformance (2)

 Note that the previous slide covers only the B-component portion of a PBB TE based Port Extender

And it does not address the extension necessary to a B-component that would be utilized only in a Port Extender

 A similar situation occurs with the T-component and the 2-port VLAN component

Some details about the B-component (1)


 A B-component within a PBB TE based PE is comprised of a VLAN-aware bridge component except:

It does not use VLANs

 Relay and filter frames as described in 8.1 and specified in 8.5, 8.6, 8.7, and 8.8

Except that very little functionality defined in these sections is actually used

VLANs are not required, so this is set to default values and the VLAN information is essentially ignored



Page 31

Some details about the B-component (2)

 A B-component within a PBB TE based PE is comprised of a VLAN-aware bridge component except:


Management configuration of PVID and static VLAN entries, insertion and removal of tag headers, MVRP, dynamic VLAN entries, and VID to FID allocations are not needed

The interoperability note does not apply ◆

Optional capabilities would cause improper operation or are not needed, including: MST, port and protocol VLAN classification, extended filtering services, MMRP, multiple VLAN filtering entries, setting of acceptable frame types, ingress filtering, multiple VIDs in untagged set, management, multiple VIDs, assignment of multiple VIDs to FIDs, VLAN learning constraints, fixed VID to FID assignments, Restricted_MAC_Address_Registration, Restricted_VLAN_Registration, time sensitive streams, SNMPv2 MIB modules, and MSRP

CFM and CN are applicable


However, CFM and CN are applicable to most everything, not just B-components



Page 32

Some details about the B-component (3)

A B-component within a PBB
TE based PE is comprised of a
VLAN-aware bridge
component except MST and
Port and Protocol VLAN
classification is not used



Page 33


Some details about the B-component (4)

 A B-component within a PBB TE based PE is comprised of a VLAN-aware bridge component except:

MMRP is not applicable 1

CFM is applicable

However, CFM is applicable to most everything, not just B-components




Page 34

Some details about the B-component (5)

 A B-component within a PBB TE based PE is comprised of a VLAN-aware bridge component except:

Forwarding of time sensitive streams is not applicable

MVRP is not applicable •



Page 35


Some details about the B-component (6)

 A B-component within a PBB TE based PE is comprised of a VLAN-aware bridge component except:

MSRP is not applicable •

 Congestion notification is applicable

However, CN is applicable to most everything, not just B-components



Page 36

Some details about the B-component (7)

 A B-component within a PBB TE based PE is comprised of a VLANaware bridge component except:


MSRP is not applicable

 A B-component within a PBB TE based PE is comprised of a S-VLAN component except:

S-VLANs are not used

The S-VLAN component operation is modified

Reserved MAC addresses are not filtered, does not use the provider bridge MVRP address (nor does it do MVRP at all), and does not support the enable ingress filtering parameter




Some details about the B-component (8)

 A B-component within a PBB TE based PE is comprised of a S-VLAN component except:

VLANs are not applicable 🛫

A specific TE-MSTID is not - required



Page 38

Some details about the B-component (9)

The B-component within a PBB TE based PE is compliant except:


I-SIDs are not required and PBBN PDUs are not required therefore it is not necessary to explicitly prevent their transmission

I-SIDs, translation of I-SIDs, assignment of BVID based on I-SID, and the service instance table are all ◆ not applicable

A specific TE-MSTID is not required

Support of the service instance table, protection switching, and the management objects is not required


Control of B-VIDs and the protection hold-off timer is not applicable



Some details about the B-component (10)

The B-component within a PBB TE based PE is compliant except:

Sharing TESIs among protection groups, support of mismatch defect identification, and support of the PBB TE MIB is not required



Page 40

But that's not all folks...

- The entire Enhanced Internal Sublayer service is not required
- Active topology enforcement is not required
- Ingress filtering is not required
- Everything related to VIDs and FIDs in filtering is not required
- Reserved group addresses are not required
- The learning process is not required
- MST and FID to MST allocation is not required

...and this is just the B-component

Repeat for the T-component and VLAN-aware Bridge component

So what's left?

- Insert a MAC header
- Forward based on the MAC header

However...

 As proposed in bh-bottorff-pbbte-pe-draft-0711-v1, it is not really a MAC header (see 44.4)

It is actually an E-Tag disguised as a MAC header

The E-TAG parameters are encoded into the MAC header, along with two new bits that are not necessary in the E-TAG

This is not MAC/FID forwarding as we know it today

Additional functionality required...

New functionality within the BEB components is required to make Port Extension work:

This functionality is Port Extension specific and has no applicability for use in PBB:

Ability to support two MAC addresses per PIP

Ability to do echo cancellation

Ability to pass a B-MAC in the connection_identifier

Deprecated MIB

Making a PBB TE based Port Extender

- Start with a BEB
- Delete almost everything that makes it a BEB
- Add everything currently specified in P802.1BR

What you get:

Pretty much exactly what is specified in P802.1BR except:

It creates and processes an E-TAG disguised as a MAC header

Architectural Re-use

- Very little is reused when looking at the details
- By far much more needs to be deleted from the BEB model than what is currently defined in P802.1BR
 - For reference, the specification of a PE in P802.1BR is 18 pages including approximately seven pages of descriptive material.
- Likewise, additional Port Extension specific functionality is needed in the PBB TE approach to Port Extension:
 - **Generation of MAC addresses**
 - **Dual PIP MAC addresses**
 - **Echo cancellation**
 - Mapping of PE CSP to the BEB managed objects
- The PBB TE approach encapsulates the E-TAG in a MAC header It is a bit of a stretch to claim it does not create a new encapsulation The MAC header enhancements to encapsulate the E-CID is new

Hardware reuse

Hardware reuse

No currently existing PBB TE ASIC is likely to be able to support Port Extension as is

Need to add echo cancellation

Likely to be a much more sophisticated part in comparison to a part compliant with the current BR

This challenges the economic feasibility criteria

MAC-in-MAC encapsulation is inconvenient for NIC implementations

Increases internal buffering required for MAC headers

Misaligns the rest of the headers and tags

The C-DA starts at octet offset 22

Had long discussions in the TG about 32-bit alignment

Considering the users of our technology...

Users of networking services and equipment

Frequently (almost universally) asked questions:

How soon will the standard be complete?

When can I buy compliant equipment?

Rarely (if ever) asked questions:

Does this create a new tag?

Does this leverage PBB TE?

Comparison of Approaches

	E-TAG Approach	PBB TE Approach
Simplicity		
Clarity of specification	â	
Finite scope		
Minimize PE impact to existing components		
More convenient NIC implementation		
Timely completion		
Does not require a new tag		

Thank You!