

Reflective Relay Mode - Discussion

Manoj Wadekar (QLogic) Jeffrey Lynch (IBM) Paul Congdon (HP)

3/17/2011 IEEE Plenary Meeting, March 2011

Current Text

- Allows VEB-only configuration in two ways
 - A) ReflectiveRelayMode = Not Supported
 - B) ReflectiveRelayMode = User and adminReflectiveRelayRequest = FALSE
- This is problematic if one declares User mode and can't support VEPA
- BUT
 - Current wording requires using User mode
 - Sections 5.20, 3.14
 - And PICS makes Mandatory
- So, stepping back to review requirements

3/17/2011 IEEE Plenary Meeting, March 2011 2

Roles, Responsibilities and Status

- Role bits:
 - P = Provider
 - U = User
- Provider Capability
 - N = Non-Reflective
 - R = Reflective Relay
- User Request
 - N = Non-Reflective
 - R = Reflective Relay
- Status bits:
 - N = Non-Reflective
 - R = Reflective Relay

	Bridge	Station
Role	Ρ	U
Capability	N, R	
Request		N, R
Status	N, R	N, R

3/17/2011 IEEE Plenary Meeting, March 2011

EVBTLV Information Exchanged

NOTE: EVB TLV contains 3 bits for this: {Req/Cap, Status, Role}

Station

{Request, Status, Role}

{N, N, U} = VEB mode {R, N, U} = ILLEGAL: Can Create a {R, R, U} = VEPA mode {N, R, U} = Isolated VEPA mode

Note: Station has administrative control over Request and Status bits – can set them anytime {N, N, P} = non-RR bridge

{Capability, Status, Role}

Bridge

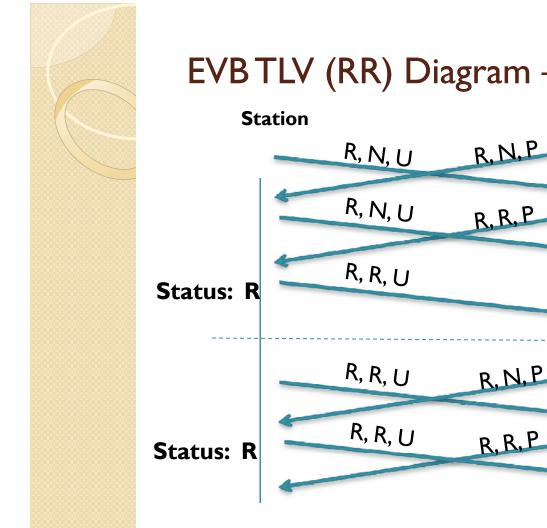
{R, N, P} = RR capable bridge, currently

 $\{R, R, P\} = RR$ bridge talking to a VEPA

 ${N, R, P} = N/A - Can't occur$

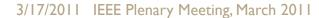
Note: Status depends on station's request and bridges capability. Forwarding blocked if User role requests VEPA, but isn't in VEPA mode

3/17/2011 IEEE Plenary Meeting, March 2011



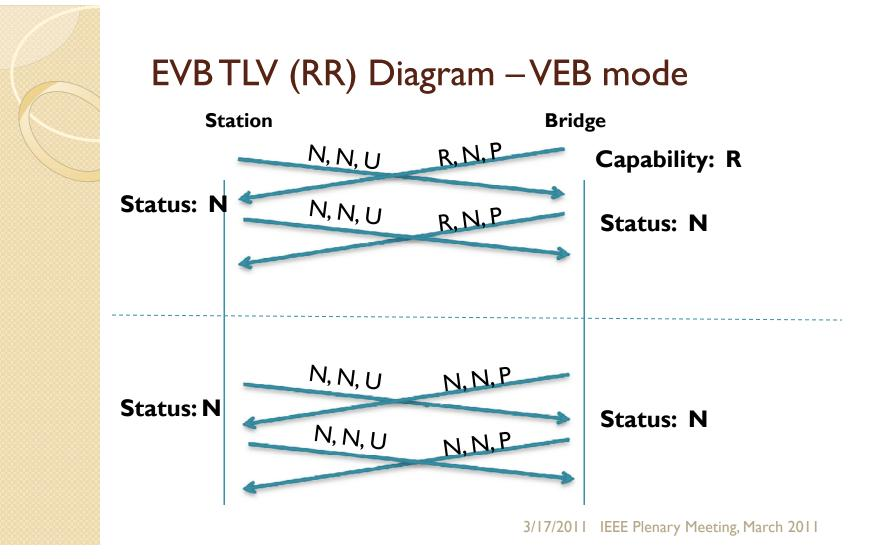
EVBTLV (RR) Diagram – VEPA mode

Bridge



Capability: R

Status: R



EVBTLV (RR) Diagram – Isolated VEPA mode

