### **Bridges and End-to-End OAM**

#### Norman Finn, Cisco Systems

### **End-to-End OAM**

- Existing (but little-known) features of IEEE Std. 802.2-1998.
- Current IEEE 802.3ah OAM draft 1.3
- MEF working documents not referenced, here, but they are a good place to start. See "04067\_000\_Ethernet Service OAM\_L6\_Wils.doc", in particular.

### IEEE Std. 802.2-1998

- Provides "XID" (eXchange IDentification) and "TEST" commands, which *are* end-to end!
- XID is a basic Ping. May be sent to an individual MAC address, to a multicast, or to the broadcast address.
- XID includes coded information about the LLC capabilities such as LLC2 capability and buffer size.
- TEST is similar, and allows an arbitrary amount (up to the max frame size) of data to be reflected.
- In both commands, the receiver swaps MAC addresses and SAPs, sets "response" bit, and replies to, rather than simply echoing, the request.

## IEEE 802.3ah OAM draft 1.3

- Sits immediately above MAC Control
- Uses a MAC address that cannot pass through a bridge
- OAM Discovery method
  - Simple exchange of capabilities.
  - One important capability: Can I send OAM (e.g. "dying gasp" event notification) when the receive link indicates a failure? (Some chip sets disable the link when it is unidirectional.)

#### • OAM Loopback

- One device (Active) sets other device into Loopback Mode
- Device in Loopback Mode passes no frame down (out) its stack from upper layers. It reflects all frames received from wire back onto wire *verbatim* (MAC addresses not swapped).

# IEEE 802.3ah OAM draft 1.3 (contd.)

#### • Variable Request/Response

- Allows one end to read, but not set, MIB variables in the other end.
- Events
  - Critical events: Link fault, dying gasp.
  - Non-critical events: Error condition thresholds exceeded.

#### • Given device may be configured to be Active or Passive

- Passive device not allowed to initiate Discovery procedure, inquire about variables, or set loopback mode.
- Clearly, one expects CE to be Passive, and PE to be Active.

#### • Vendor-specific commands

— Catch-all for adding absolutely anything you want to add.

# What We Want to Learn from E2E OAM

- "Ping" type questions:
  - Is Customer device (CE) {MAC address, VLAN} {X,Y} reachable from Customer device {Z,Y}?
  - Is CE {X,Y} reachable from Provider node (PE) Z?
  - Is the PE closest to CE {X,Y} reachable from PE Z?
  - What is the PE immediately adjacent to CE {X,Y}?
  - Is PE X reachable via the Customer's data path from PE Y?
  - What is (are) the (other) PE(s) of this Customer Service Instance which have UNIs on this Instance?
- "Traceroute" type questions:
  - For each of the above "Ping" type questions, what intermediate PEs handle customer data along the path(s) of the Pings?
  - If a "Ping" question's answer is, "No," where does the Ping fail?

## What We Want to Learn from E2E OAM

- "Quality of Service" or "Service Level Agreement" type questions:
  - For each of the above "Ping" type questions, at what data rate are the customer's data frames being carried? Per QoS level?
  - With what probability of frame loss? Per QoS level?
  - With what bit error rate? Per QoS level?
  - With what delay? Per QoS level?
  - With what variation of delay (jitter)? Per QoS level?
- "Alarm" type notifications
  - Tell some number of other entities, who may be interested, that I am (not) having certain problems.

# **Types of End-to-End OAM PDUs**

- In-Band OAMPDUs: Look more or less like Customer data frames. May be distinguished from Customer data frames by Ethertype and/or Destination MAC address.
- Out-of-Band OAMPDUs: Are distinguished from Customer Data frames by some characteristic not lying within the bounds of a Customer data frame [Destination MAC address through Frame Check Sequence].

# **Comparing E2E OAMPDU Types**

#### • In-Band OAMPDUs:

- Can work end-to-end across Provider network(s) utilizing different technologies, e.g. both Q-in-Q and EEoMPLS.
- May be hard for Provider's nodes to distinguish them from Customer data frames, and/or prevent from egressing the PN.
- May make use of more of the normal Customer data frame forwarding mechanism, and thus stay closer to the path taken by actual Customer data frames.

#### • Out-of-Band OAMPDUs:

- Can work end-to-end only if a single technology is utilized in the Provider network(s).
- Are easily distinguished from Customer data frames, and easily prevented from egressing the Provider network(s).
- May not pass through the normal Customer data frame path.

# **Examples of E2E OAMPDU Types**

#### • In-Band OAMPDUs:

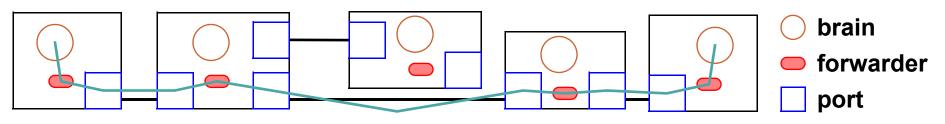
- IEEE 802.2 XID and TEST frames. (End-to-end)
- IEEE 802.3ah Draft 1.3 OAM PDUs. (Link local)
- IP Pings. (End-to-end, but at Layer 3)
- Out-of-Band OAMPDUs:
  - ATM OAM Cells.
  - MPLS Control packets.
  - Cisco's CDL management channel.

### **End-to-End OAMPDU Relay Models**

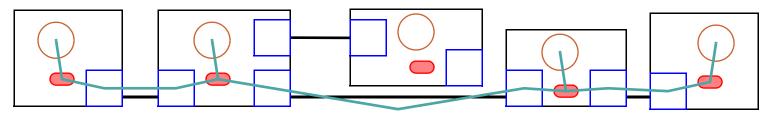
- Simple OAM: OAMPDU is addressed to one or more Provider or Customer devices, which answer it.
- **Spied-upon OAM:** As the OAMPDU travels through the Provider network, each node's "brain" receives a copy of it, while the OAMPDU is forwarded through the normal path for Customer data frames.
- Relayed OAM: As the OAMPDU travels through the Provider network, each node stops it and examines it. Each node may answer it, modify it, and/or send it to one or more other nodes towards its destination.
- An OAMPDU may or may not be allowed to egress the Provider's network and reach the Customer.

## **Illustrating E2E OAM Relay Models**

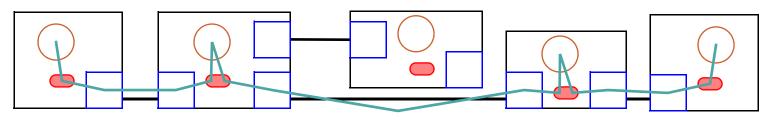
• Simple OAM



• Spied-upon OAM

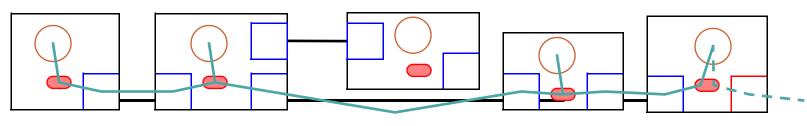


• Relayed OAM

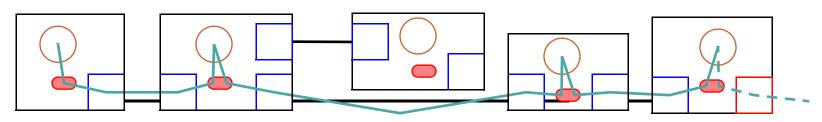


# **Combination E2E OAM Relay Model**

• Intercept-at-end OAM is equivalent either to Spiedupon OAM with a filter to prevent egress, or to Relayed OAM, where only the egress PE performs the Relay function:



• or:



### Examples of E2E OAMPDU Relay Models

#### • Simple OAM

- XID or TEST sent to a unicast address.
- Spied-upon OAM
  - XID or TEST sent to an appropriate multicast address.

#### • Relayed OAM

- Bridge Protocol Data Units (BPDUs).
- Note that Link Local OAMPDUs are "none of the above"

# **Capabilities of E2E OAM Relay Models**

- Simple OAM: Cannot use Customer MAC addresses (except to contact Customer Equipment), so cannot follow exactly the same path as Customer data frames.
- Spied-upon OAM: Follows the data path of Customer data frames most closely, and therefore most desirable model.
- Relayed OAM: Cannot use Customer MAC addresses, so cannot follow exactly the same path as Customer data frames. Heavyweight, as each intermediate PE must process the OAMPDU.

### Implementation of E2E OAM Relay Models

- Simple OAM: Within the current capabilities of existing devices, because destination MAC address of the "Ping" targets the device(s) that should answer it.
- **Spied-upon OAM:** May or may not be within the current capabilities of existing devices.
  - If Ping uses a multicast destination MAC address, intermediate PEs should be able to take a copy.
  - If Ping uses Customer's MAC addresses and/or VLANs, intermediate PE may or may not be able to detect EtherType.
- **Relayed OAM:** Within the current capabilities of existing devices, just as BPDUs are.

### Traceroute

- IP Traceroute is an application which utilizes the IP Time-To-Live (TTL) field in a Ping.
  - Not easily applicable to IEEE 802, as we have no TTL.
  - Could be adapted to a Relayed OAM scheme.
- Current "Layer 2 Traceroutes" are actually management functions which use SNMP to explore the forwarding tables of each bridge along the path.
  - Requires knowledge of network topology, presumably obtained from LLDP.
- New Layer 2 Traceroute could be Spied-upon OAM with all devices responding with own name and name of next hop, using LLDP information.

## Take a Lesson from Token Ring?

- Perhaps a better Traceroute function would be to generate a packet, distinguished by Ethertype, and addressed to a Customer MAC address, either unicast or Multicast.
- This frame is modified by the port or forwarding hardware of each Provider Bridge to identify the bridge, exit, and/or entrance port it passed through.
- When this frame either reaches its destination or would be discarded, it is reflected back to the source.
- Problems:
  - What if the frame is lost by something which cannot reflect it?
  - This is a more significant hardware change than other schemes.

## Judgement Call

- Very Best: Spied-upon OAMPDU using Customer's unicast or non-unicast destination MAC address.
  - Bad news: This requires that intermediate nodes recognize EtherType buried one or two .1Q-like tags deep, which may require a hardware change to the typical Provider Bridge.
- Second Best: Spied-upon OAMPDU using Provider's multicast MAC address, carrying Customer's MAC address as payload.
  - Bad news: The intermediate nodes' "brains" report what they think should happen to the Customer's packet, which may not be what really happens to it.