

Registry Operator's MONTHLY REPORT

January 2003

Prepared: February 14, 2003

VeriSign Global Registry Services 21345 Ridgetop Circle Dulles, VA 20166-6503

As required by the ICANN/VeriSign Registry Agreements (Section 8 for .com; Section 3.15 for .net), this report provides an overview of VeriSign Registry activity through the end of the reporting month. The information is primarily presented in table and chart format with text explanations as deemed necessary. The information is provided in the order as listed in *Appendix* T of the Registry Agreements. Pursuant to the agreements, "...items 5 - 12 shall be kept confidential by ICANN until three months after the end of the month to which the report relates."

Information is organized as follows:

l.	Accredited Registrar Status	. 3
	Table 1 – Accredited Registrar Status – January 2003	3
2.	Service Level Agreement Performance	. 3
	Table 2 – Service Level Agreement Performance – January 2003	
3.	TLD Zone File Access Activity	. 4
	Table 3 – gTLD Zone File Access Activity January 2003	.4
4.	Completed SRS Software Releases	. 4
	Table 4 – Completed Shared Registration System Releases	
5.	Domain Names Under Sponsorship – Per Registrar	. 5
6.	Name Servers Registered – Per Registrar	. 5
7.	Domain Names Registered by Registry Operator	. 5
8.	Whois Service Activity	
	Table 5 – Total Monthly "Whois" Queries (millions)	.5
9.	Monthly Growth Trends	. 6
	Table 6 – Total Monthly Domain Name Transaction Trend by Category (millions)	.6
	Table 7 – Total Monthly Name Server Transactions by Category (millions)	
10.	Total Number of Transactions by Subcategory by Month	. 7
	Table 8 – Total Monthly Domain Name Write Transactions by Subcategory (millions)	7
	Table 9 - Total Monthly Name Server Write Transactions by Subcategory (millions)	.8
11.	Average Daily Transaction Range (In Millions)	. 8
	Figure 1 – Average Daily Transaction Range	.8
12.	TLD Geographical Registrations Distribution	. 9
13.	Other Information.	. 9
	Table 10 – Total Monthly Transactions by Category (In Millions)	.9
	Figure 2 – Total Transactions by Month (In millions)	10
	Figure 3 – TLD Registrations Distribution –January 31, 2003	10

1. Accredited Registrar Status

Table 1 displays the current number and status of the ICANN accredited registrars. The registrars are grouped into three categories:

- 1. **Operational Registrars:** Those who have authorized access into the Shared Registration System (SRS) for processing domain name registrations.
- 2. **Registrars In The Ramp-Up Period:** Those who have received a password to access the Registry operational test and evaluation (OT&E) environment. The OT&E environment is provided to allow registrars to develop and test their systems with the SRS.
- 3. **Registrars In The Pre-Ramp-Up Period:** Those who have been sent a welcome letter from the VeriSign Registry but have not yet executed the Registry Confidentiality Agreement and/or have not yet submitted a completed Registrar Information Sheet. In most cases registrars are sent welcome letters via overnight express mail on the same day accreditation notification is received from ICANN.

Table 1 – Accredited Registrar Status – January 2003

Status	# of Registrars Current
Operational Registrars	121
Registrars In Ramp-Up Period	35
Registrars In Pre-Ramp-Up Period	27
Total	183

2. Service Level Agreement Performance

Table 2 compares Service Level Agreement (SLA) Requirements with Actual Performance for the reporting month. As required by the ICANN/VeriSign Registry Agreements (Section 21 for .com; Section 3.3 for .net), the VeriSign Registry is committed to provide service levels as specified in Appendix D of the agreements and to comply with the requirements of the SLA in Appendix E of the agreements. The SLA is incorporated into the VeriSign Registry Registrar Agreement that is executed with all operational registrars. **Note:** *The SLA permits two 12-hour windows per year to perform major upgrades.*

Table 2 – Service Level Agreement Performance – January 2003

Metric	SLA Requirement	Actual Performance
Total outage	8 hours	2 hours 31 minutes
Unplanned outage	4 hours	0 hours 14 minutes
Check domain average	3 seconds	.01 seconds
Add domain average	5 seconds	.01 seconds

3. TLD Zone File Access Activity

Table 3 summarizes the zone file access activity for the current reporting month. As required by the ICANN/VeriSign Registry Agreements (Section 21 for .com; Section 3.9 for .net), the VeriSign Registry provides third parties bulk access to the zone files for the .com and .net TLDs.

Table 3 – gTLD Zone File Access Activity January 2003

Zone file access passwords previous month	768
New zone file access passwords	27
Total zone file access approvals end of reporting month	795

4. Completed SRS Software Releases

As required by the ICANN/VeriSign Registry Agreements (Section 21 for .com; Section 3.9 for .net), **Table 4** shows significant releases that have occurred since January 2002. The VeriSign Registry Shared Registration System (SRS) is continually being improved to better meet the needs of accredited registrars.

Table 4 – Completed Shared Registration System Releases

Release Name	Features	Target Date	Complete Date
Core Release 4.0	User features required by the new agreements to include global user id, bulk transfer from one registrar to many.	19 Jan 2002	19 Jan 2002
Core Release 4.1	Support of IPv.6, exclusion of orphan A records from gTLD zones, and minor enhancements for performance	18 Jun 2002	18 Jun 2002
Core Release 5.0	Migration of CSR/Registrar Tool from Dynamo to Weblogic, merge ASCII and IDN RRP application servers, restrict registration of name servers with invalid TLDs.	28 Sep 2002	28 Sep 2002
Core Release 5.1	Add ability to Restore a domain; Sync expiration dates; addition of 3 new statuses – redemption period, pending restore, and pending delete; modifications to the CSR/Registrar tools and Whois.	25 Jan 2003	25 Jan 2003
Core Release 5.2	IDN TC/SC variant blocking, RGP monthly reports, .org name server registrations, miscellaneous bug fixes.	31 Mar 2003	

5. Domain Names Under Sponsorship – Per Registrar

This data will be provided under separate cover.

6. Name Servers Registered – Per Registrar

This data will be provided under separate cover.

7. Domain Names Registered by Registry Operator

Per the requirements of the .com registry agreement Section 24.B and the .net registry agreements Section 3.6.2, as of 30 June 2002, the following names should be in Appendix X:

THE-VERISIGN-COM-NET-REGISTRY.COM

THE-VERISIGN-COM-NET-REGISTRY.NET

THE-VERISIGN-REGISTRY.COM

THE-VERISIGN-REGISTRY.NET

THEVERISIGNREGISTRY.COM

THEVERISIGNREGISTRY.NET

VCNR.COM

VCNR.NET

VERISIGN-COM-NET-REGISTRY.COM

VERISIGN-COM-NET-REGISTRY.NET

VERISIGNCNR.COM

VERISIGNCNR.NET

VRSN-CNR.COM

VRSN-CNR.NET

VRSN-COM-NET-REGISTRY.COM

VRSN-COM-NET-REGISTRY.NET

VRSNCNR.COM

VRSNCNR.NET

VRSNCOMNETREGISTRY.COM

VRSNCOMNETREGISTRY.NET

8. Whois Service Activity

Table 5 – Total Monthly "Whois" Queries (millions)

	Total Queries	Peak	Avg
Jan-02	740.3	39.8	23.9
Feb-02	701.4	33.2	25.0
Mar-02	731.6	37.9	23.6
Apr-02	735.4	41.4	24.5
May-02	651.7	34.6	21.0
Jun-02	607.9	29.0	20.3

	Total Queries	Peak	Avg
Jul-02	633.6	28.5	20.4
Aug-02	686.8	34.4	22.2
Sep-02	651.2	33.0	21.7
Oct-02	769.0	34.9	24.8
Nov-02	829.0	41.2	27.6
Dec-02	753.0	34.3	24.3
Jan-03	790.2	37.1	25.5

^{**}Note: There was an error in reported total of "Whois" queries for November 2002. The number reported was a duplicate entry for August (686.8). The correct number is as it appears here

9. Monthly Growth Trends

There are three main categories of monthly transactions executed by registrars via the Registry Registrar Protocol (RRP) with the Shared Registration System (SRS):

- 1. **Query** This category includes the following transactions: query a domain and query a server.
- 2. **Write** This category includes the following transactions: adding a new domain, deleting a domain, modifying a domain name record, renewing a domain, transferring a domain, adding a server, deleting a server and modifying a server record.
- 3. **Check** This category includes the following transactions: check a domain and check a server.

Table 6 shows the number of domain name transactions for each of these categories.

Table 7 shows the number of name server transactions for each of these categories.

Table 6 – Total Monthly <u>Domain Name Transaction Trend</u> by Category (millions)

	Total	Query	%	Write	%	Check	%
Jan-02	3,478.5	39.8	1.1%	439.5	12.6%	2,999.2	86.2%
Feb-02	3,191.9	37.6	1.2%	345.7	10.8%	2,808.6	88.0%
Mar-02	2,936.9	33.1	1.1%	774.7	26.4%	2,129.1	72.5%
Apr-02	1,685.5	33.3	2.0%	562.0	33.3%	1,090.3	64.7%
May-02	5,154.4	37.1	0.7%	1,795.3	34.8%	3,322.0	64.4%
Jun-02	3,236.2	23.7	0.7%	1,211.0	37.4%	2,001.5	61.8%
Jul-02	2,680.9	26.6	1.0%	1,805.2	67.3%	849.1	31.7%
Aug-02	1,661.1	34.5	2.1%	1,225.4	73.8%	401.1	24.2%
Sep-02	3,044.4	32.4	1.1%	2,533.8	83.2%	478.2	15.7%
Oct-02	4,718.9	31.8	0.7%	4,070.5	86.3%	616.6	13.1%
Nov-02	4,953.5	35.6	0.7%	4,324.4	87.3%	593.5	12.0%

	Total	Query	%	Write	%	Check	%
Dec-02	5,184.0	37.3	0.7%	4,614.3	89.0%	532.4	10.3%
Jan-03	5,238.7	45.8	0.9%	4,687.7	89.5%	505.2	9.6%

Table 7 – Total Monthly Name Server Transactions by Category (millions)

	Total	Query	%	Write	%	Check	%
Jan-02	28.4	14.7	52.0%	0.6	2.0%	13.0	46.0%
Feb-02	20.4	12.3	60.2%	0.5	2.4%	7.6	37.4%
Mar-02	23.1	13.7	59.2%	0.2	1.1%	9.2	39.7%
Apr-02	24.4	13.2	54.0%	0.2	0.8%	11.0	45.2%
May-02	22.7	12.8	56.4%	0.2	0.9%	9.7	42.7%
Jun-02	19.4	11.6	59.6%	0.2	1.2%	7.6	39.2%
Jul-02	20.9	11.9	57.2%	0.3	1.6%	8.6	41.2%
Aug-02	19.1	11.4	59.7%	0.2	1.1%	7.5	39.2%
Sep-02	18.4	11.4	61.8%	0.1	0.7%	6.9	37.4%
Oct-02	20.5	12.0	58.9%	0.2	0.8%	8.3	40.4%
Nov-02	20.8	13.5	65.0%	0.2	0.8%	7.1	34.2%
Dec-02	18.5	12.0	65.0%	0.2	0.9%	6.3	34.0%
Jan-03	26.0	13.9	53.5%	0.2	0.9%	11.8	45.6%

10. Total Number of Transactions by Subcategory by Month

Table 8 shows the number of domain name 'write' transactions. **Table 9** shows the number of name server 'write' transactions.

Table 8 – Total Monthly <u>Domain Name Write Transactions</u> by Subcategory (millions)

	Total	Add	Delete	Modify	Renew	Transfer
Jan-02	439.5	428.6	1.1	8.2	0.7	0.8
Feb-02	345.7	333.4	1.6	9.4	0.7	0.6
Mar-02	774.7	762.7	3.2	7.5	0.7	0.6
Apr-02	562.0	550.7	3.1	7.0	0.6	0.6
May-02	1,795.3	1,783.8	2.2	7.8	0.6	0.9
Jun-02	1,211.0	1,202.9	1.4	5.5	0.5	0.6
Jul-02	1,805.2	1,797.3	1.1	5.5	0.5	0.8
Aug-02	1,225.4	1,213.1	1.2	9.7	0.5	0.9
Sep-02	2,533.8	2,526.1	0.9	5.2	0.6	1.0
Oct-02	4,070.5	4,060.1	1.0	7.6	0.5	1.3
Nov-02	4,324.4	4,312.4	0.9	9.4	0.6	1.2

	Total	Add	Delete	Modify	Renew	Transfer
Dec-02	4,614.3	4,606.9	0.9	5.2	0.7	0.7
Jan-03	4,687.7	4,678.5	0.9	6.5	0.9	1.1

Table 9 - Total Monthly Name Server Write Transactions by Subcategory (millions)

	Total	Add	Delete	Modify
Jan-02	0.57	0.52	0.01	0.04
Feb-02	0.49	0.45	0.01	0.03
Mar-02	0.25	0.17	0.05	0.03
Apr-02	0.18	0.14	0.02	0.03
May-02	0.21	0.15	0.03	0.03
Jun-02	0.23	0.11	0.08	0.03
Jul-02	0.34	0.08	0.21	0.04
Aug-02	0.20	0.08	0.05	0.07
Sep-02	0.14	0.08	0.03	0.03
Oct-02	0.15	0.09	0.03	0.03
Nov-02	0.17	0.11	0.03	0.03
Dec-02	0.17	0.11	0.03	0.03
Jan-03	0.22	0.16	0.03	0.03

11. Average Daily Transaction Range (In Millions)

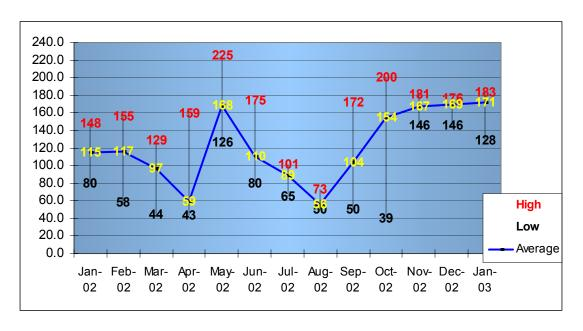


Figure 1 – Average Daily Transaction Range

12. TLD Geographical Registrations Distribution

The VeriSign Registry does not have registrant contact information.

13. Other Information

The following information is not required in the ICANN/VeriSign Registry Agreements but is provided as a continuation of data that was provided in monthly reports prior to the effective dates of the current agreements.

Table 10 shows the trend of total monthly transactions (domain names and name servers) for the .com and .net and TLDs.

Table 10 – Total Monthly Transactions by Category (In Millions)

	Total	Query	%	Write	%	Check	%
Jan-02	3,506.8	54.5	1.6%	440.1	12.5%	3,012.2	85.9%
Feb-02	3,212.2	49.8	1.6%	346.2	10.8%	2,816.2	87.7%
Mar-02	2,960.0	46.8	1.6%	775.0	26.2%	2,138.2	72.2%
Apr-02	1,709.9	46.4	2.7%	562.2	32.9%	1,101.3	64.4%
May-02	5,177.0	49.9	1.0%	1,795.5	34.7%	3,331.7	64.4%
Jun-02	3,255.6	35.3	1.1%	1,211.3	37.2%	2,009.1	61.7%
Jul-02	2,701.7	38.5	1.4%	1,805.5	66.8%	857.7	31.7%
Aug-02	1,680.1	45.9	2.7%	1,225.6	72.9%	408.6	24.3%
Sep-02	3,062.7	43.8	1.4%	2,533.9	82.7%	485.1	15.8%
Oct-02	4,739.3	43.8	0.9%	4,070.7	85.9%	624.9	13.2%
Nov-02	4,974.3	49.1	1.0%	4,324.6	86.9%	600.6	12.1%
Dec-02	5,202.5	49.3	0.9%	4,614.5	88.7%	538.7	10.4%
Jan-03	5,264.7	59.7	1.1%	4,688.0	89.0%	517.0	9.8%

Figure 2 displays the monthly growth trend in total Registry transactions (domain names and name servers) in millions for the .comand .net TLDs.

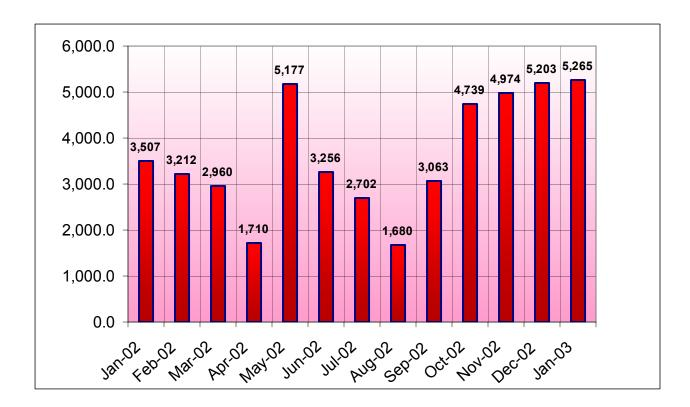


Figure 2 – Total Transactions by Month (In millions)

Figure 3 shows the percent of second-level domain names registered in each of the .comand .net gTLDs as of the end of the current reporting month.

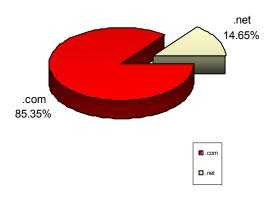


Figure 3 – TLD Registrations Distribution –January 31, 2003



The following information is provided as required by the ICANN/VeriSign Registry Agreements (.com, Section 8 and .net, Section 3.15; and requirements 5 and 6 in Appendix T for all agreements). As stated in Appendix T, the following information "shall be kept confidential by ICANN until three months after the end of the month to which the report relates."

Total Registrations in the VeriSign Registry Database and Name Server Count as of <u>January 31, 2002</u>

			Total Domain	Name
REGISTRAR	СОМ	NET	Names	Servers
007Names, Inc.	1,836	270	2,106	63
1 Accredited Registrar	57	7	64	0
1 Domain Names International, Inc. d/b/a 1dni.com	2,305	370	2,675	97
1 eNameCo.	14,304	2,906	17,210	593
123 Easy Domain Names dba Signature Domains	16,291	6,211	22,502	386
123 Registration, Inc.	3,632	828	4,460	124
1stDomain.net, division of G+D International LLC	9,568	2,166	11,734	1,214
A Technology Company, Inc. d/b/a namesystem.com	3,555	477	4,032	76
Abacus America, Inc. dba Names4Ever	110,917	18,008	128,925	3,389
Active ISP ASA	59,220	11,028	70,248	236
Address Creation	8,687	1,040	9,727	338
Alices Registry, Inc.	126	36	162	11
All West Communications, Inc. d/b/a AW Registry	25,827	4,373	30,200	1,623
Alldomains.com Inc.	94,403	12,939	107,342	2,107
AllGlobalNames S.A.	374	167	541	22
America Online, Inc. dba AOL and/or CompuServe-AOL	4,165	1,433	5,598	75
Arsys Internet, S.L. d/b/a NICLINE.COM	12,037	1,917	13,954	34
Ascio Technologies, Inc.	87,666	22,561	110,227	835
AtCom Technology LLC	3	1	4	0
BB Online UK Ltd	10,100	1,922	12,022	228
Blueberry Hill Comm., Inc. dba 4Domains.com	8,497	1,064	9,561	177
BookMyName SAS	10,949	1,905	12,854	164
BulkRegister.com, Inc.	1,042,987	157,924	1,200,911	28,612
Capital Networks Pty LTD	49,588	6,921	56,509	1,913
Catalog.com, Inc.	28,978	3,621	32,599	236
CommuniGal Communications Ltd	3,404	168	3,572	2
Computer Services Langenbach GmbH dba joker.com	341,723	77,231	418,954	8,857
ComputerDataNetworks dba shop4domain/netonedomains	6,028	274	6,302	34
CORE Internet Council of Registrars	362,424	84,151	446,575	10,889
Corporate Domains, Inc.	2,412	807	3,219	76
Cronon AG Berlin, Niederlassung Regensburg	43,645	15,485	59,130	1,368
Deutsche Telekom AG	8,329	2,349	10,678	160
Direct Information Pvt. Ltd., dba Directl.com	31,280	3,790	35,070	1,872
Dodora Unified Communications, Inc.	174	10	184	14
Domain Bank, Inc.	145,960	21,977	167,937	2,636
Domain Registration Services	29,637	3,984	33,621	1,731
Domain The Net Technologies Ltd.	99	7	106	1
DomainDiscover	321,474	65,340	386,814	6,486
Domaininfo AB d/b/a domaininfo.com	21,501	5,363	26,864	2,975
DomainName, Inc.	2,853	412	3,265	16
DomainPeople, Inc.	108,529	16,257	124,786	6,961
DomainRegistry.com, Inc.	8,394	1,268		377
DomainZoo.com, Inc.	6,145	1,304	7,449	127
DomReg Ltd.	9,008	2	9,010	28

The following information is provided as required by the ICANN/VeriSign Registry Agreements (.com, Section 8 and .net, Section 3.15; and requirements 5 and 6 in Appendix T for all agreements). As stated in Appendix T, the following information "shall be kept confidential by ICANN until three months after the end of the month to which the report relates."

Total Registrations in the VeriSign Registry Database and Name Server Count as of January 31, 2002

			Total Domain	Name
REGISTRAR	COM	NET	Names	Servers
DotForce Corp. d/b/a DotForce.com	183	24	207	2
Dotster, Inc.	478,776	80,859	559,635	25,997
Eastern Communications Co., Ltd.	7,080	865	7,945	204
Easyspace LTD	118,206	20,334	138,540	2,437
eMarkmonitor Inc. dba Markmonitor	8,024	1,568	9,592	134
EnCirca Inc	872	140	1,012	11
EnetRegistry.com Corporation	375	66	441	36
eNom, Inc.	1,283,754	179,400	1,463,154	40,081
EPAG Enter-Price Multimedia AG	50,153	21,844	71,997	353
Fabulous.com Pty Ltd.	107,140	1,143	108,283	69
FunPeas Media Ventures, LLC	26	3	29	0
Gabia, Inc.	136,378	31,615	167,993	12,148
GANDI	259,311	63,324	322,635	15,484
GKG.Net, Inc.	79,203	14,190	93,393	3,914
Global Media Online, Inc	190,526	41,136	231,662	22,191
Globedom Datenkommunikations GmbH	3,817	1,136	4,953	370
Go Daddy Software, Inc.	1,279,385	215,256	1,494,641	47,645
HANGANG Systems, Inc. d/b/a doregi.com	80,983	20,427	101,410	7,479
I.D.R. Internet Domain Registry Ltd.	3,565	165	3,730	62
iHoldings.com, Inc. d/b/a Dotregistrar.com	550,245	68,345	618,590	7,031
Innerwise, Inc. d/b/a ItsYourDomain.com	295,991	40,962	336,953	6,296
InterAccess Co.	1,846	389	2,235	35
Interactive Telecom Network, Inc.	2,190	253	2,443	8
Intercosmos Media Group, Inc. d/b/a directNIC.com	616,165	81,829	697,994	19,507
Interdomain, S.A.	28,788	4,839	33,627	615
Internetters Limited	10,623	320	10,943	20
Key-Systems GmbH	24,811	6,338	31,149	1,593
Korea Information Certificate Authority Inc dba DomainCA.co	6,749	1,232	7,981	144
Melbourne IT, Ltd. d/b/a Internet Names Worldwide	1,327,528	225,184	1,552,712	15,045
Mobilcom City Line GmbH d/b/a freenet Datenkommunikation	76	57	133	8
Moniker Online Services, Inc.	42,390	3,766	46,156	169
NAMEBAY	35,479	6,807	42,286	1,224
NameEngine, Inc.	7,206	1,778	8,984	133
NameScout Corp	31,870	5,234		
NamesDirect.Com, Inc.	102,210	18,887	121,097	2,409
NameSecure.com	99,814	16,503	116,317	1,298
NameTree, Inc.	15	,	15	0
Netbenefit PLC aka NetNames	30,367	7,757	38,124	184
Neteka, Inc. dba namesbeyond.com	4,105	599		84
Netpia.com, Inc.	91,737	18,865		3,950
Network Solutions, Inc.	6,553,875	1,103,538		318,851
Nominalia Internet S.L.	2,098	442	2,540	318
NORDNET	70,129	4,782	74,911	196
Omnis Network, LLC	11,512	1,596	13,108	640
OnlineNIC, Inc.	352,527	51,312	403,839	5,381
OVH	15,677	4,167	19,844	1,120
pairNIC	16,769	2,634		626

The following information is provided as required by the ICANN/VeriSign Registry Agreements (.com, Section 8 and .net, Section 3.15; and requirements 5 and 6 in Appendix T for all agreements). As stated in Appendix T, the following information "shall be kept confidential by ICANN until three months after the end of the month to which the report relates."

Total Registrations in the VeriSign Registry Database and Name Server Count as of January 31, 2002

			Total Domain	Name
REGISTRAR	СОМ	NET	Names	Servers
Parava Networks Inc dba RegistrateYa.com nAAme.com	33,225	5,557	38,782	1,076
pAsia, Inc.	2,974	613	3,587	226
Primus Telco Pty Ltd dba PrimusDomain/PlanetDomain	20,660	3,804	24,464	1,663
PSI-Japan, Inc.	26,050	4,909	30,959	4,582
PSI-USA, Inc.	6		6	3
R&K GlobalBusinessServices,Inc. dba 000Domains.com	8,132	1,357	9,489	208
register.com, Inc.	2,251,677	375,223	2,626,900	84,757
Register.it SPA	15,677	3,636	19,313	93
Registration Technologies, Inc.	25,413	9,307	34,720	61
SafeNames Ltd	616	113	729	15
Schlund+Partner AG	415,109	143,732	558,841	2,016
Secura GmbH	3,535	1,066	4,601	158
Sitename.com LLC	68	10	78	0
Spot Domain LLC dba Domainsite.com	15,183	2,840	18,023	222
Stargate Communications, Inc.	151,324	25,864	177,188	5,824
The Name It Corporation dba aitdomains.com	73,638	10,599	84,237	2,599
The Registry at Info Avenue d/b/a IA Registry	102,139	6,351	108,490	368
TLDs, Inc. dba SRSplus	50,432	10,694	61,126	1,811
Today and Tomorrow Co. Ltd.	6,543	1,938	8,481	418
TotalRegistrations	34,775	6,804	41,579	1,299
Transpac	21,901	3,036	24,937	473
Tucows, Inc.	2,497,437	429,098	2,926,535	80,820
Universal Registration Services, Inc.	4,478	1,161	5,639	9
Venture.co, Inc. dba DomainCity	13	3	16	6
Verisign Global Registry Services	10	10	20	10
Virtual Internet Plc.	1,579	303	1,882	11
Web Commerce Communications Limited dba WebNic.cc	204	26	230	7
Wild West Domains, Inc.	75,511	11,277	86,788	2,405
Wooho T&C Co., Ltd. d/b/a rgnames.com	3,522	967	4,489	325
Xin Net Corp.	154,630	24,592	179,222	7,777
YesNIC Co. Ltd.	185,900	43,108	229,008	21,348
TOTALS	23,662,001	4,060,182	27,722,183	874,199