
Minimum Connect Time User Guide



Minimum Connecting Time User Guide

IATA SSIM Chapter 8-Minimum Connecting Time (MCT) Standards

Document Amendments

Type of Change	Amendment	Effective
Creation		November 2018
	Email addresses & website links revised	February 2020
Deleted	Record Type 2 mapping	March 2021
Added	Connection Building Filter Submission Template	March 2021
Added	Examples: 43. How does the Connection Building Filter work 44. Time limit for filing MCTs 45. How to file a global suppression (recommendations)	March 2021
	Change Creation Deleted Added	Change Creation Email addresses & website links revised Deleted Record Type 2 mapping Added Connection Building Filter Submission Template Added Examples: 43. How does the Connection Building Filter work 44. Time limit for filing MCTs

Table of Contents

١.	Introduction	4
	Purpose	4
	Responsibility	
	Standard Schedule Information Manual	4
II.	MCT Exceptions Request	5
	Process Flow Chart - Illustration of a MCT Exception Request Process	5
	Process Flow Chart - Illustration of a MCT Exception Request Data Aggregators Process	6
	Process Organization - Illustration of the MCT Data Flow	7
.	. MCT Carrier Submission Template	8
IV	Connection Building Filter Submission Template	9
V.	Examples	9

I. Introduction

Purpose

The purpose of this document is to provide users a guideline for processing MCT filings according to the IATA Standard Schedule Information Manual (SSIM) Chapter 8 – Presentation, Application and Transfer of Minimum Connecting Time (MCT) data.

The user guide is intended to help current users understand the new MCT standards introduced in 2018. It is recommended for best business practice to purchase a copy of the current **SSIM Manual**. IATA strongly encourages all carriers to follow the published SSIM manual.

This guide illustrates and describes, step by step, the process of the MCT request before and after submission. It also contains the information of MCT Carrier Submission Template.

A large portion of the user guide is dedicated to show different MCT filing scenarios. The guide provides examples of general MCTs filings and very specific MCTs filings for Current, Mapping and New MCTs. For the new MCT filings, the example scenarios describe how itineraries will build with the new MCT standards.

Responsibility

The responsibility for maintaining the User Guide is mandated to the Minimum Connect Time Group (MCTG). Any changes to the user guide document will require agreement via the change control process stablished by the MCTG. This ensures the guide cannot be changed or new items introduced without the agreement of the MCTG.

Standard Schedule Information Manual

SSIM Chapter 8 – Minimum Connecting Time describes the rules for submission and application of the MCT for processing. To facilitate industry-wide implementation, a range of optional features, such as the use of suppressions, codeshare indicators and other optional MCT data elements, etc. are included in the new chapter.

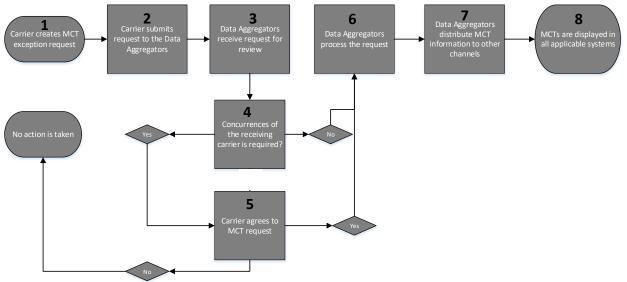
The administration of MCTs is governed by IATA PSC Resolution 765 and as required, MCTs must be observed by all ticketing and reservations outlets and are used by automated reservations systems. It is therefore of the utmost importance to ensure MCTs are correctly established, updated and uniformly quoted and used at all times. In a *passenger* context, MCT is defined as the shortest time interval required in order to transfer a passenger and his luggage from one flight to a connecting flight, in a specific location.

In a *cargo* context, the MCT can be defined as the shortest time interval required in order to transfer cargo shipment from one flight to a connecting flight. **SSIM Chapter 8** – **Minimum Connect Time** section 8.1 General

The MCT Data Elements were added to the 2018 SSIM Chapter 8 and were not in the previous versions of the SSIM Manual. For the complete lists, please refer to the **SSIM Chapter 8** – **Minimum Connect Time** section 8.7 MCT Data Elements Glossary.

II. MCT Exceptions Request

Process Flow Chart - Illustration of a MCT Exception Request Process



1. Carrier creates MCT exception request

It is recommended that carriers submit their MCT data in the new MCT Template located on the IATA website: <u>http://www.iata.org/psc-plan</u>.

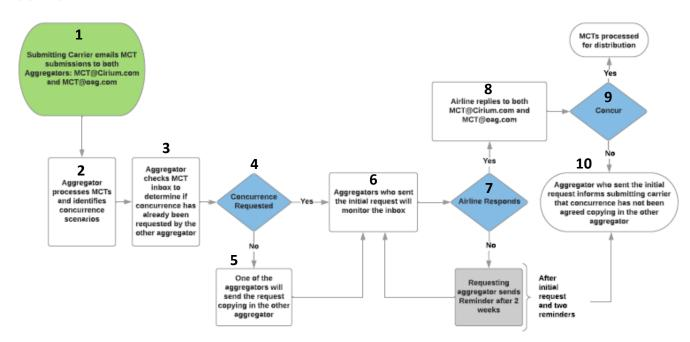
2. Carrier submits request to the Data Aggregators Contact information: MCT@Cirium.com Contact information: MCT@oag.com

3. Data Aggregators receive request for review

4. A concurrence of the receiving carrier is required? Yes – *Proceed to Step 5* No- *Proceed to Step 6*

5. Carrier agrees to MCT request? Yes – *Proceed to Step 6* No – *"No action is taken"*

- 6. Data Aggregators process the request
- 7. Data aggregators distribute MCT information to other channels
- 8. MCTs are displayed in all applicable systems



Process Flow Chart - Illustration of a MCT Exception Request Data Aggregators Process

1. Submitting Carriers Emails MCT submissions to both aggregators Contact information: MCT@cirium.com Contact information: MCT@oag.com

- 2. Aggregators processes MCTs and identifies concurrences scenarios
- 3. Aggregators checks MCT inbox to determine if concurrence has already been requested by the other aggregators

4. Concurrence requested Yes – *Proceed to Step 6* No- *Proceed to Step 5*

5. One of the aggregators will send the request copying in the other aggregators

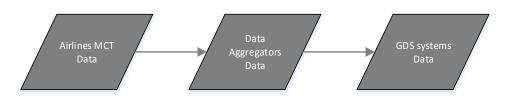
6. Aggregators who sent the initial request will monitor the inbox

7. Arline responds Yes – Proceed to Step 8 No- Proceed to Step 10

8. Airline replies to both <u>MCT@cirium.com</u> and <u>MCT@oag.com</u>

9. Concur Yes – MCT is process for distribution No - Proceed to Step 10

10. Aggregators who sent the initial request informs submitting carrier that concurrences has not been agreed copying in the other aggregators (Requesting aggregators sends reminder after 2 weeks)



Process Organization - Illustration of the MCT Data Flow

Any discrepancies of the MCT data should be reported to the Airlines for review.

III. MCT Carrier Submission Template

It is recommended that carriers submit their MCT data in the following order. The Template is available at <u>http://www.iata.org/psc-plan</u>.

The data elements order of template is not the same as the priority order listed on the hierarchy table.

The images below of the template have been enlarged for viewing purpose. Section 1:

ACTION INDICATOR	STATION		CONNECTION	TIME	ARR CARRIE		ER	ARR FL	.IGHT #
<u>(A/D)</u>	<u>ARR</u>	<u>DEPT</u>	<u>STATUS</u>	<u>HHMM</u>	<u>Carrier</u>	<u>Codeshare</u> Indicator	<u>Codeshare</u> Operating	<u>Range</u> <u>Start</u>	<u>Range</u> <u>End</u>

Section 2:

D	EPARTURE CA	RRIER		ART HT #	TERN	/INAL	STA	TION	STATE		
<u>Carrier</u>	<u>Codeshare</u> Indicator	<u>Codeshare</u> <u>Operating</u>	<u>Range</u> <u>Start</u>	<u>Range</u> <u>End</u>	<u>Arrive</u>	<u>Depart</u>	<u>Prev</u>	<u>Next</u>	<u>Prev</u>	<u>Next</u>	

Section 3:

COUNTRY		RE	GION	AIRCRA	FT TYPE	AIRCRAFT BODY (W/N)			
<u>Prev</u>	<u>Next</u>	<u>Prev</u>	<u>Next</u>	<u>Arrive</u>	<u>Depart</u>	<u>Arrive</u>	<u>Depart</u>		

Section 4:

SUPPR	ESSIONS	DATE				
Suppression Indicator (Y/N)	<u>Region</u>	<u>Country</u>	<u>State</u>	<u>Effective</u> <u>From</u>	Effective To	

IV. Connection Building Filter Submission Template

It is recommended that carriers who wish to submit their interline partners for the Connection-Building Filter should use the following template:

Submitting Carrier	
Interline and Codeshare Partners	

V. Examples

A. How do I file MCT exceptions?

This section is intended to help the user file MCTs exceptions according to the SSIM chapter 8. *Please refer to Section VIII. Examples B. Example Template on use and read the examples.*

a. How can I use suppression on a global scale?

- Suppression Global Carrier Suppress connections with another carrier but choose to allow connection in specific stations. *Example 1*
- Suppression -Country Suppress all connections within a certain country. Example 2
- Suppression –Global Codeshare Suppress all codeshare to all codeshare but allow codeshare connections for a specific carrier to carrier. *Example 3*

b. How do I use Aircraft body?

- Aircraft – MCT Override – Arrival "W" wide bodied equipment requires a longer MCT. Example 4

c. How do I use effective from and effective to dates?

- Effective to/from- Certain period of time, carrier requires a longer MCT at a specific station *Example* 5
- d. How do I use the codeshare indicator field?
 - Codeshare Indicator Example 6

e. How do I use the Operating Carrier MCT

- Using MCT of the Operating Carrier Example 7

f. Change - (Delete and Add)

- Applying MCT Changes *Example 8*

g. How do I use (Next/Previous) station, state, country or region?

- How do I use (Next/Previous) Country Example 9
- How do I use (Next/Previous) Region Codes Example 10
- How do I use (Next/Previous) Station Codes Example 11

h. How do I use the codeshare indicator field?

- Default to Operation Carrier Example 12 and 13
- i. How do I file using Codeshare Flights? - Codeshare Flights – *Example 14*
- j. How do file a MCT transition from flight numbers ranges to codeshare operating carrier Example 15 and 16
- k. How do I use aircraft type?
- MCT Exceptions by Equipment Example 17
- I. How do I use effective from and effective to dates?
- Dates Date Range Example 18
- m. How do I use (Next/Previous) station, state, country or region?
 - Country Level All Carriers Example 19
 - Regions levels Between Countries Example 20
 - Regions levels –. Restricting circuitous routings Example 21
- n. How do I file MCT Global Suppression for Codeshare except at a Specific Station? Example 22
- o. How do I file a time exception? Example 23
- p. How do I file MCT suppression? Basic Carrier to Carrier
 - Emphasis on Y Indicator vs. 999 Time Example 24
- q. How do I change an MCT I have already filed with the data aggregator? Example 8
- r. How do I file MCT suppression? Basic Carrier to Carrier
 - by Region Example 25
 - by Country Example 26
 - by State Example 27
- s. How do I file MCT suppression for ALL Carriers? All including my carrier. Example 28
- t. How do I use (Next/Previous) station, state, country or region?
 - Station Country Example 29 and 30
 - Country Station *Example 31*
- u. How do I file a flight specific (1 flight) MCT? Example 32

- v. How do I file a flight range and sub-set flight range? Example 33
- w. How can I use suppression on a global scale? Example 34
- x. How do I use (Next/Previous) station, state, country or region?
 - Station State *Example 35*
 - Station Region Example 36

y. How do I file MCT Suppression for All carriers?

- Station Exception Example 37 and 38
- By Region Example 39
- By Country Example 40
- By State Example 41
- z. How do I file a time exception? Example 42
- aa. How does the Connection Building Filter work? Example 43
- bb. What is the time limit for filing MCTs (MCT time column)? *Example 44*
- cc. How to best file a global suppression (recommendations)? *Example 45*

B. Example Template:

Below is information on how to use and read the examples. (This example should not be used as guidance for the new MCT format.)

MCTG Examples Template **unnecessary fields will be hidden**

Current MCT: Airlines send MCT requests in multiple formats, below is an example on how an airline currently sends the request to file an MCT **MCT Mapping:** Please refer to section IV. Record type 2 Mapping

New MCT using new fields: The data might look the same as the MCT Mapping if the carrier chooses not to convert their mapped data to the New MCT using new fields.

Scenario, MCT examples using new template (hide unnecessary fields), show how itineraries will build

STATION		CONNECTION	TIME		ARR CARRIE	R	ARR FI	IGHT #		DEPARTURE CAI	DEPART FLIGHT #		TERMINAL		
ARR	DEPT	STATUS		Carrier	Codeshare Indicator	Codeshare Operating	Range Start	Range End	Carrier	Codeshare Indicator	Codeshare Operating	Range Start	Range End	Arrive	Depart
LHR	LHR	II	100	AA					BA					3	3

This section describes the segments available and show how itineraries will build.

Passenger wants to fly LHR-JFK-ATL.

The following flights are available:

1.	AA1345	LHR-JFK	2200	1730
2.	DL0810	JFK-ATL	1820	2120
3.	VS2810	JFK-ATL	1820	2120 (DEI 50=DL0810)
4.	DL0910	JFK-ATL	1855	2155
5.	VS1700	JFK-ATL	1855	2155 (DEI 50=DL0910)

Itineraries will build as follows: VS1345 connects to DL0810 with MCT 3 VS1345 connects to VS1700 with MCT 1

Example 1: Suppression - Global Carrier

A. Current MCT:

AIR	AIRPORT		МСТ	CA	RRIER	ARRIVE	FLIGHT	DEPAR	T FLIGHT	EQUI	PMENT	STA	TION	COU	NTRY
Arr	Dpt	Con		Arr	Dpt	Start	End	Start	End						
Apt	Apt	Тур	HH:MM	Car	Car	Flt	Fit	Fit	Flt	Arrive	Depart	Prev	Next	Prev	Next
BCN	BCN	II	01:30	AA	VY										
FCO	FCO	ID	01:30	AA	VY										
AAL	AAL	ID	19:59	AA	VY	1	9099								
AAL	AAL	П	19:59	AA	VY	1	9099								
ACC	ACC	ID	19:59	AA	VY	1	9099								
ACC	ACC	II	19:59	AA	VY	1	9099								
ACE	ACE	ID	19:59	AA	VY	1	9099								
ACE	ACE	П	19:59	AA	VY	1	9099								
AGP	AGP	ID	19:59	AA	VY	1	9099								
AGP	AGP	П	19:59	AA	VY	1	9099								
ALC	ALC	ID	19:59	AA	VY	1	9099								
ALC	ALC	П	19:59	AA	VY	1	9099								

B. Mapping MCT:

	STATION		CONNECTION	TIME		ARR CARRIE	R	D	EPARTURE CAR	RIER	SUPPRESSIONS				
MCT#	ARR	<u>DEPT</u>	<u>STATUS</u>		<u>Carrier</u>	<u>Codeshare</u> Indicator	Codeshare Operating	<u>Carrier</u>	<u>Codeshare</u> Indicator	<u>Codeshare</u> Operating	<u>Carrier</u> <u>Suppression</u> <u>Indicator</u> <u>(A/X)</u>	<u>Suppression</u> Indicator (Y/N)	<u>Region</u>	<u>Country</u>	<u>State</u>
1	BCN	BCN	=	01:30	AA			VY							
2	FCO	FCO	ID	01:30	AA			VY							
3	AAL	AAL	ID		AA			VY				Y			
4	AAL	AAL	=		AA			VY				Y			
5	ACC	ACC	ID		AA			VY				Y			
6	ACC	ACC	=		AA			VY				Y			
7	ACE	ACE	ID		AA			VY				Y			
8	ACE	ACE	=		AA			VY				Y			
9	AGP	AGP	ID		AA			VY				Y			
10	AGP	AGP	П		AA			VY				Y			
11	ALC	ALC	ID		AA			VY				Y			
12	ALC	ALC	II		AA			VY				Y			

C. New MCT using new fields:

	STAT	STATION CONNECTION TIME				ARR CARRIE	R	C	EPARTURE CAR	RIER	SUPPRESSIONS			
MCT#	T#		<u>STATUS</u>	<u>HHMM</u>	<u>Carrier</u>	Carrier Codeshare Indicator		<u>Carrier</u>	<u>Codeshare</u> Indicator	<u>Codeshare</u> Operating	Suppression Indicator (Y/N)	<u>Region</u>	<u>Country</u>	<u>State</u>
1			II		AA			VY			Y			
2			ID		AA			VY			Y			
3	BCN	BCN	ID	0200	AA			VY			Ν			
4	FCO	FCO	II	0200	AA			VY			Ν			

Carrier wants to suppress all connections with another carrier. Carriers choose to allow connections in specific stations (suppression override).

To suppress connections between AA and VY- Except in BCN/FCO

The following flights are available:

AA0112	MIA-BCN	1805	0910
VY2125	BNC-AGP	1205	1345
AA0720	CLT-FCO	0630	0945
VY6686	FCO-VIE	1425	1610
AA220	DFW-AMS	1550	0815
VY8301	AMS-BCN	1020	1235

The following itineraries will build:

Segments 1 and 2 with MCT 3 Segments 3 and 4 with MCT 4

The following itineraries will *not* build:

Segments 5 and 6 because of MCT 1

Because carrier AA has filed a global suppression to VY, carrier AA has to file a MCT exception at the stations where carrier AA wants to allow connections with carrier VY.

Example 2: Suppression - Country

A. Current MCT:

	CITCINI	U 1.							
AIRPORT			MCT	CARRIER		ARRIVE FI	LIGHT	DEPART F	LIGHT
	Dpt	Con			Dpt	Start	End	Start	End
Arr Apt	Apt	Тур	HH:MM	Arr Car	Car	Flt	Flt	Flt	Fit
HAV	HAV	DI	19:59		AA			1	9099
HAV	HAV	П	19:59	AA		1	9099		
HAV	HAV	П	19:59		AA			1	9099
VRA	VRA	DI	19:59		AA			1	9099
VRA	VRA	П	19:59	AA		1	9099		
VRA	VRA	П	19:59		AA			1	9099
HOG	HOG	DI	19:59		AA			1	9099
HOG	HOG	П	19:59	AA		1	9099		
HOG	HOG	П	19:59		AA			1	9099
SNU	SNU	DI	19:59		AA			1	9099
SNU	SNU	П	19:59	AA		1	9099		
SNU	SNU	П	19:59		AA			1	9099

B. Mapping MCT:

		CONNECTI ON	TIME		ARR CARRIE	R	ARR FL	IGHT #		DEPARTURE CA	RRIER	DEPART	FLIGHT #
ARR	DEPT	STATUS		Carrier	Codeshare Indicator	Codeshare Operating	Range Start	Range End	Carrie r	Codeshare Indicator	Codeshare Operating	Range Start	Range End
HAV	HAV	DI							AA			1	9099
HAV	HAV	Ш		AA			1	9099					
HAV	HAV	Ш							AA			1	9099
VRA	VRA	DI							AA			1	9099
VRA	VRA	Ш		AA			1	9099					
VRA	VRA	Ш							AA			1	9099
HOG	HOG	DI							AA			1	9099
HOG	HOG	Ш		AA			1	9099					
HOG	HOG	Ш							AA			1	9099
SNU	SNU	DI							AA			1	9099
SNU	SNU	Ш		AA			1	9099					
SNU	SNU	Ш							AA			1	9099

C. New MCT using new fields:

м	STA	TION	CONNE CTION	TIME	ARR CARRIER			I	DEPARTURE CAR	RIER	SUPPRESSIONS			
СТ #	<u>ARR</u>	<u>DEPT</u>	<u>STATUS</u>	<u>HHMM</u>	<u>Carrier</u>	<u>Codeshare</u> Indicator	<u>Codeshare</u> Operating	<u>Carrier</u>	<u>Codeshare</u> Indicator	<u>Codeshare</u> Operating	<u>Region</u>	<u>Country</u>	<u>State</u>	
1			ID		AA							CU		
2			Ш		AA							CU		
3			DI					AA				CU		
4			=									CU		

Carrier wants to suppress all connections within a certain country.

The following flights are available:

•••	CM 246	PTY-HAV	1205	1545
	AA2482	HAV-MIA	1900	2015
-	AA1447 AM452	MIA-HAV HAV-MEX	0935 1510	

The following itineraries will *not* build:

Segments 1 and 2 because of MCT 2 Segments 3 and 4 because of MCT 2

Because carrier AA has filed country suppression in Cuba, carrier AA will not build any connections at any Cuba stations.

Example 3: Suppression - Global Codeshare

A. Current MCT: AA on BA: 6100-6239 / AA on LY 8365-8394

AIRP	AIRPORT		МСТ	CAR	RIER	ARRIVE	FLIGHT	DEPART	FLIGHT
Arr Apt	Dpt Apt	Con Typ	нн:мм	Arr Car	Dpt Car	Start Flt	End Flt	Start Flt	End Flt
AMS	AMS	II	02:00	AA	AA	6100	6239	8365	8394
AMS	AMS	П	19:59	AA	AA	6100	9099	6100	9099
AMS	AMS	П	02:00	BA	LY				

B. Mapping MCT:

STA	TION	CONNECTION	TIME		ARR CARRIE	1	ARR FL	IGHT #		DEPARTURE CAR	RIER	DEPART	FLIGHT #
ARR	<u>DEPT</u>	<u>STATUS</u>		<u>Carrier</u>	<u>Codeshare</u> Indicator	<u>Codeshare</u> Operating	<u>Range</u> <u>Start</u>	<u>Range</u> <u>End</u>	<u>Carrier</u>	<u>Codeshare</u> Indicator	<u>Codeshare</u> Operating	<u>Range</u> <u>Start</u>	<u>Range</u> End
AMS	AMS	П	200	AA			6100	6239	AA			8365	8394
AMS	AMS	Ш	200	AA			6100	9099	AA			6100	9099
AMS	AMS	11	200	BA					LY				

C. New MCT using new fields:

M C T #	STAT	ION	CONNEC TION	TIME		ARR CARRIER			DEPARTURE CAR	RIER		SUPPRESSIO	NS
	<u>ARR</u>	<u>DEPT</u>	<u>STATUS</u>	<u>HHMM</u>	<u>Carrier</u>	Carrier Codeshare Codeshare Indicator Operating			<u>Codeshare</u> Indicator	<u>Codeshare</u> Operating	<u>Region</u>	<u>Country</u>	<u>State</u>
1			Ш		AA	Y		AA	Y				
2	AMS	AMS	Ш	0200	ВА			LY					
3	AMS	AMS	Ш	0200	AA	АА Ү ВА			Y	LY			

Carrier wants to suppress all codeshare to all codeshare but allow codeshare connections on a specific carrier to carrier.

The following flights are available:

1.	BA428	LHR-AMS	0640	0905
2.	LY338	AMS-TLV	1145	1720

The following itineraries will build:

Segments 1 and 2 with MCT 3

Because carrier AA has filed global codeshare suppression, carrier AA has to file a MCT codeshare exception at the station where carrier AA wants to allow codeshare connections on BA to LY.

Example 4: Aircraft Body - MCT Override

A. Current MCT: MH on AA :9330-9664

AIRPORT		МСТ	CARI	RIER	ARRIVE FLIGHT		DEPART	FLIGHT	EQUIPMENT		
Arr Apt	Dpt Apt	Con Typ	HH:MM	Arr Car	Dpt Car	Start Flt	End Flt	Start Flt	End Flt	Arrive	Depart
DFW	DFW	ID	01:25	AA	AA					WDE	
DFW	DFW	ID	01:20	AA	AA						
DFW	DFW	ID	01:25	MH	MH	9330	9664	9330	9664	WDE	
DFW	DFW	ID	01:20	MH	MH	9330	9664	9330	9664		

B. Mapping MCT:

STA	TION	CONNECTION	TIME	ARR CARRIER	ARR FLIGHT # 1		-				
ARR	<u>DEPT</u>	<u>STATUS</u>		<u>Carrier</u>	<u>Range</u> <u>Start</u>	<u>Range</u> <u>End</u>	<u>Carrier</u>	<u>Range</u> <u>Start</u>	<u>Range</u> <u>End</u>	<u>Arrive</u>	<u>Depart</u>
DFW	DFW	ID	125	AA			AA			W	
DFW	DFW	ID	120	AA			AA				
DFW	DFW	ID	125	MH	9330	9664	МН	9330	9664	W	
DFW	DFW	ID	120	MH	9330	9664	МН	9330	9664		

C. New MCT using new fields:

		STA	ΓΙΟΝ	CONNECTION	TIME	ARR CARRIER		D	EPARTURE CAR	RIER	AIRCRAFT BODY (W/N)		
	<u>MCT#</u>	<u>ARR</u>	<u>DEPT</u>	<u>STATUS</u>	<u>HHMM</u>	<u>Carrier</u>	Carrier Codeshare Indicator Operating		<u>Carrier</u>	<u>Codeshare</u> Indicator	<u>Codeshare</u> <u>Operating</u>	<u>Arrive</u>	<u>Depart</u>
Ī	1	DFW	DFW	ID	0125	AA			AA			W	
	2	DFW	DFW	ID	0120	AA		AA					

Arrival "W" Wide bodied equipment requires a longer MCT For guidance on Aircraft Body Type, refer to IATA SSIM Manual: Appendix A: IATA Aircraft Types.

The following flights are available:

1. AA0280	ICN-DFW	1835	1610	Eqp 789	
2. AA1387	DFW-SFO	1730	1926	Eqp 321	
3. AA1393	DFW-SFO	1840	2044	Eqp 321	
4. MH9428	ICN-DFW	1835	1610	Eqp 789	(DEI 50=AA0280)
5. MH9412	DFW-SFO	1730	1926	Eqp 321	(DEI 50=AA1387)
6. MH9513	DFW-SFO	1840	2044	Eqp 321	(DEI 50=AA1393)

The following itineraries will build:

Segments 5 and 6 with MCT 1 Segments 5 and 6 with MCT 1

The following itineraries will *not* build:

Segments 1 and 2 because MCT 1 Connecting time is 80 and 789 W type equipment requires a minimum of 85 minutes. Segments 4 and 5 because MCT 1 Connecting time is 80 and 789 W type equipment requires a minimum of 85 minutes.

A codeshare MCT is not necessary for MH.

Example 5: Dates - Effective from/to

A. Current MCT:

AIRPO	ORT		МСТ	CAR	RIER	DA	TE
Arr Apt	Dpt Apt	Con Typ	HH:MM	Arr Car	Dpt Car	Effective	Disc.
LAX	LAX	DD	00:40	AA	AA		26-Mar-17
LAX	LAX	DD	00:45	AA	AA	27-Mar-17	26-Oct-17
LAX	LAX	DD	00:40	AA	AA	27-Oct-17	

B. Mapping MCT:

<u>м</u> с	STAT	ΓΙΟΝ	CONNEC TION	TIME		ARR CARRIER	R	D	EPARTURE CAR	RIER	DA	TE
т #	ARR	<u>DEPT</u>	<u>STATUS</u>		<u>Carrier</u>	<u>Codeshare</u> Indicator	<u>Codeshare</u> Operating	<u>Carrier</u>	<u>Codeshare</u> Indicator	<u>Codeshare</u> <u>Operating</u>	Effective From	Effective To
1	LAX	LAX	DD	40	AA			AA				26Mar17
2	LAX	LAX	DD	45	AA			AA			27-Mar-17	26-Oct-17
3	LAX	LAX	DD	40	AA			AA			27-Oct-17	

C. New MCT using new fields:

<u>M</u> <u>C</u>	STAT	ΓΙΟΝ	CONNECTI ON	TIME		ARR CARRIEF	2		DEPARTURE CARF	RIER	DA	TE
<u>T</u> <u>#</u>	<u>ARR</u>	<u>DEPT</u>	<u>STATUS</u>	<u>HHMM</u>	1M <u>Carrier</u> <u>Cod</u> Ind		<u>Codeshare</u> Operating	<u>Carrier</u>	<u>Codeshare</u> Indicator	<u>Codeshare</u> Operating	Effective From	Effective To
1	LAX	LAX	DD	0040	AA			AA				26-Mar-17
2	LAX	LAX	DD	0045	AA			AA			27-Mar-17	26-Oct-17
3	LAX	LAX	DD	0040	AA			AA			27-Oct-17	

For a certain period of time, a carrier requires a longer MCT at a specific station. The following flight segments exist:

1.	15JAN17	AA0708	SFO-LAX	1300	1400
2.	15JAN17	AA2102	LAX-PHX	1440	1630
3.	28APR17	AA0708	SFO-LAX	1300	1400
4.	28APR17	AA2102	LAX-PHX	1440	1630
5.	28APR17	AA2207	LAX-PHX	1530	1720

The following itineraries will build:

Segments 1 and 2 with MCT 1 Segments 3 and 5 with MCT 2

The following itineraries will not build:

Segments 3 and 4 because of MCT 2

Example 6: Codeshare Indicator

A. Current MCT:

Arrival Airport Code	MinCt [min]	Status	Departure Airport	Arrival Airline Code	Departure Airline Code	Arrival Aircraft Type	Departure Aircraft Type	Arrival Terminal Code	Departure Terminal	Previous Country Code	Previous City Code	Previous Airport Code	Next Country Code	Next City Code	Next Airport Code	Incoming FltNos.	Outgoing FltNos.	Previous State Code	Next State Code	Previous MinCt Region	Next MinCt Region
FRA	45	П		LO	LH											4731- 4752					
FRA	60	П		LO						PL											SCH

B. Mapping MCT:

ST/	ATION	CONNECT ION	TIME		ARR CARRIE	R	ARR FL	IGHT #	D	EPARTURE CAR	RIER	DEPA FLIGH		cou	INTRY	RE	GION
ARR	DEPT	STATUS		Carrier	Codeshare Indicator	Codeshare Operating	Range Start	Range End	Carrier	Codeshare Indicator	Codeshare Operating	Range Start	Ran ge End	Prev	Next	Prev	Next
FRA	FRA	Ш	45	LO			4731	4732	LH								
FRA	FRA	=	45	LO					LH					PL			SCH

C. New MCT using new fields:

ST/	ATION	CONN ECTIO N	TIME	Indicator Operating			ARR FL	IGHT #	D	EPARTURE CAR	RIER	DEPART	FLIGHT #	cou	INTRY	RE	GION	
ARR	DEPT	STATU S	ннмм	Carrier			Range Start	Range End	Carrier	Codeshare Indicator	Codeshare Operating	Range Start	Range End	Prev	Next	Prev	Next	M C T
FRA	FRA	II	0045	LO	Y	LH			LH									1
FRA	FRA	Ш	0100	LO										PL			SCH	2

Passenger wants to fly WAW-FRA-LYS.

The following flights are available:

1.	LO379	WAW-FRA	1710	1905	
2.	LH1082	FRA-LYS	1950	2115	(DEI 10=LO4733)
3.	LO4733	FRA-LYS	1950	2115	(DEI 50=LH1082)
4.	LH1084	FRA-LYS	2030	2155	(DEI 10=LO4741)
5.	LO4741	FRA-LYS	2030	2155	(DEI 50=LH1084)

Itineraries will build as follows:

LO379 will connect to LH1084 and LO4741 using the MCT 2. LO operating flights to SCH Region are being built with 0100 MCT in FRA.

Example 7: Using MCT of the Operating Carrier

A. Current MCT:

Arrival Airport Code	MinCt [min]	Status	Departure Airport	Arrival Airline Code	Departure Airline Code	Arrival Aircraft Type	Departure Aircraft Type	Arrival Terminal Code	Departure Terminal Code	Previous Country Code	Previous City Code	Previous Airport Code	Next Country Code	Next City Code	Next Airport Code	Incoming FitNos.	Outgoing FltNos.
VIE	25	ID		LO	LO											5221-5230	4065-4078
VIE	25	ID		LO	OS											5221-5230	0001-1999
VIE	25	ID		OS	OS												
VIE	25	DI		LO	LO											4065-4078	5221-5230
VIE	25	DI		OS	LO											0001-1999	5221-5230
VIE	25	DI		OS	OS												
VIE	25	Ш		LO	OS											5221-5230	0001-1999
VIE	25	Ш		OS	LO											0001-1999	5221-5230
VIE	25	Ш		OS	OS												

B. Mapping MCT:

STA	TION	CONNECTION	TIME		ARR CARRI	ER	ARR FL	IGHT #	DE	PARTURE CA	RRIER		PART HT #
ARR	<u>DEPT</u>	<u>STATUS</u>	HH:MM	<u>Carrier</u>	Indicator Op		<u>Range</u> <u>Start</u>	<u>Range</u> <u>End</u>	<u>Carrier</u>	<u>Codeshare</u> Indicator	<u>Codeshare</u> Operating	<u>Range</u> <u>Start</u>	<u>Range</u> <u>End</u>
VIE	VIE	ID	00:25	LO			5221	5230	LO			4065	4078
VIE	VIE	ID	00:25				5221	5230	OS			1	1999
VIE	VIE	ID	00:25	OS					OS				
VIE	VIE	DI	00:25	LO			4065	4078	LO			5221	5230
VIE	VIE	DI	00:25	OS			1	1999	LO			5221	5230
VIE	VIE	DI	00:25	OS					OS				
VIE	VIE	П	00:25	LO			5221	5230	LO			1	1999
VIE	VIE	П	00:25	OS			1	1999	LO			5221	5230
VIE	VIE	П	00:25	OS					OS				

C. New MCT using new fields:

ST	ATION	CONNE CTION	TIME		Indicator Operating			IGHT #	1	DEPARTURE CAR	RIER	DEPART	FLIGHT #	
ARR	DEPT	STATUS	ннмм	Carrier			Range Start	Range End	Carrier	Codeshare Indicator	Codeshare Operating	Range Start	Range End	МСТ
VIE	VIE	ID	0025	OS					OS					1
VIE	VIE	DI	0025	OS					OS					2
VIE	VIE	=	0025	OS					OS					3

In this case there is no need for LO to file for MCT exceptions in VIE. LO codeshare flights operated by OS will use MCT 1&2&3 automatically.

Example 8: Applying MCT Changes

An MCT change is a combination of a "delete" MCT record then a "add" MCT record. For a "Delete" to be actioned all fields must match the active record.

A. Current MCT:

Please change the MCT exception in WAW for LO on LO, DI, when the next airport is YYZ and incoming and outgoing flight number ranges are 1-399, from 45 to 40 min.

B. Mapping MCT:

No need for the mapping MCT, since it will be identical to the new MCT using new fields.

C. New MCT using new fields:

ACTION INDICATOR	STA	TION	CONNE CTION	TIME		ARR CARRIER	1	ARR FL	IGHT #	ſ	DEPARTURE CAR	RIER	DEPART	FLIGHT #	
(A/D)	ARR	DEPT	STATUS	ннмм	Carrier	Indicator Operating			Range End	Carrier	Codeshare Indicator	Codeshare Operating	Range Start	Range End	мст
D	WAW	WAW	DI	0045	LO			1	3999	LO			1	399	1
A	WAW	WAW	ID	0040	LO			1	3999	LO			1	399	2

Application of MCT exceptions should be done using the template. Unnecessary fields can be hidden.

Applying for the exceptions with the template increases transparency and ensures consistent practice.

Example 9: How do I use (Next/Previous) station, state, country or region?

Country Codes

A. Current MCT:

Arrival Airport Code	MinCt [min]	Status	Departure Airport	Arrival Airline Code	Departure Airline Code	Arrival Aircraft Type	Departure Aircraft Type	Arrival Terminal Code	Departure Terminal Code	Previous Country Code	Previous City Code	Previous Airport Code	Next Country Code	Next City Code	Next Airport Code	In coming FltNos	Outgoing FltNos	Previous State Code	Next State Code	Previous MinCt Region	Next MinCt Region
WAW	40	DI		LO	LO								US			0001-3999	0001-3999				
WAW	30	DI		LO	LO											0001-3999	0001-3999				

B. Mapping MCT:

STA	TION	CONNEC TION	TIME		ARR CARRIER		ARR FL	IGHT #		DEPARTURE CAR	RIER	DEPART	FLIGHT #	cou	NTRY
ARR	DEPT	STATUS		Carrier	Carrier Codeshare Codeshare Indicator Operating		Range Start	Range End	Carrier	Codeshare Indicator	Codeshare Operating	Range Start	Range End	Prev	Next
WAW	WAW	DI	40	LO			1	3999	LO			1	3999		US
WAW	WAW	DI	30	LO			1	3999	LO			1	3999		

C. New MCT using new fields:

ST	ATION	CONNEC TION	TIME		ARR CARRIER		ARR FL	IGHT #		DEPARTURE CAR	RIER	DEPART	FLIGHT #	cou	NTRY	
ARR	DEPT	STATUS	ннмм	Carrier Codeshare Indicator Operating		Range Start	Range End	Carrier	Codeshare Indicator	Codeshare Operating	Range Start	Range End	Prev	Next	М СТ	
WAW	WAW	DI	0040	LO			1	3999	LO			1	3999		US	1
WAW	WAW	DI	0030	LO			1	3999	LO			1	3999			2

Passenger wants to fly WRO-WAW-JFK. The following flights are available:

1.	LO26	WAW-JFK	1645	2005
2.	LO3844	WRO-WAW	1515	1615
3.	LO3848	WRO-WAW	1400	1500

Itineraries will build as follows:

LO3848 connects to LO26 with MCT 1.

LO3844 will not connect to LO26 because MCT 1 having filled Next Country Code takes priority over the MCT 2.

Example 10: How do I use (Next/Previous) station, state, country or region?

Region Codes

A. Current MCT:

Arrival Airport Code	MinCt [min]	Status	Departure Airport	Arrival Airline Code	Departure Airline Code	Arrival Aircraft Type	Departure Aircraft Type	Arrival Terminal Code	Departure Terminal Code	Previous Country Code	Previous City Code	Previous Airport Code	Next Country Code	Next City Code	Next Airport Code	Incoming FltNos.	Outgoing FitNos	Previous State Code	Next State Code	Previous MinCt Region	Next MinCt Region
WAW	60	ID																			
WAW	35	ID		LO	LO											0001-3999	0001-3999				
WAW	30	ID		LO	LO											0001-3999	0001-3999			SCH	

B. Mapping MCT:

s	ATION	CONNEC TION	TIME		ARR CARRIER		ARR FL	IGHT #		DEPARTURE CAR	RIER	DEPART	FLIGHT #	cou	NTRY
ARR	DEPT	STATUS		Carrier Codeshare Codeshare Indicator Operating		Range Start	Range End	Carrier	Codeshare Indicator	Codeshare Operating	Range Start	Range End	Prev	Next	
WAW	WAW	ID	100												
WAW	WAW	ID	35	LO			1	3999	LO			1	3999		
WAW	WAW	ID	30	LO			1	3999	LO			1	3999	SCH	

C. New MCT using new fields:

ST	ATION	CONNEC TION	TIME		ARR CARRIER	1	ARR FI	IGHT #		DEPARTURE CAR	RIER	DEPART	FLIGHT #	cou	NTRY	
ARR	DEPT	STATUS	ннмм	Carrier	Codeshare Indicator	Codeshare Operating	Range Start	Range End	Carrier	Codeshare Indicator	Codeshare Operating	Range Start	Range End	Prev	Next	
WAW	WAW	ID	0100													Airport standard
WAW	WAW	ID	0035	LO			1	3999	LO			1	3999			MCT2
WAW	WAW	ID	0030	LO			1	3999	LO			1	3999	SCH		MCT3

Passenger wants to fly CDG-WAW-KTW. The following flights are available:

1.	LO332	CDG-WAW	1045	1300
2.	LO3881	WAW-KTW	1330	1425
3.	LO3883	WAW-KTW	1415	1510

Itineraries will build as follows:

LO332 connects to LO3881 with MCT 3. MCT3 having Prev Region determined which can be applied while building this connection takes precedence over MCT 1&2.

Example 11: How do I use (Next/Previous) station, state, country or region?

Station Codes

A. Current MCT:

Arrival Airport Code	MinCt [min]	Status	Departure Airport	Arrival Airline Code	Departure Airline Code	Arrival Aircraft Type	Departure Aircraft Type	Arrival Terminal Code	Departure Terminal Code	Previous Country Code	Previous City Code	Previous Airport Code	Next Country Code	Next City Code	Next Airport Code	In coming FitNos.	Outgoing FitNos	Previous State Code	Next State Code	Previous MinCt Region	Next MinCt Region
TLL	60	П																			
TLL	25	П		LO	LO																
TLL	20	П		LO	LO							LED			KBP						

B. Mapping MCT:

ST/	ATION	CONNEC TION	TIME		ARR CARRIER	1	ARR FL	IGHT #		DEPARTURE CAR	RIER	DEPART	FLIGHT #	STA	TION
ARR	DEPT	STATUS		Carrier Codeshare Indicator Operating		Range Start	Range End	Carrier	Codeshare Indicator	Codeshare Operating	Range Start	Range End	Prev	Next	
TLL	TLL	Ш	100												
TLL	TLL	Ш	25	LO					LO						
TLL	TLL	II	20	LO					LO					LED	KBP

C. New MCT using new fields:

STA	TION	CONNEC TION	TIME		ARR CARRIER		ARR FI	light #		DEPARTURE CAR	RIER	DEPART	FLIGHT #	STA	TION	
ARR	DEPT	STATUS	ннмм	Carrier	Codeshare Indicator	Codeshare Operating	Range Start	Range End	Carrier	Codeshare Indicator	Codeshare Operating	Range Start	Range End	Prev	Next	
TLL	TLL	Ш	0100													Airport standard
TLL	TLL	=	0025	LO					LO							MCT2
TLL	TLL	=	0020	LO					LO					LED	KBP	MCT3

Passenger wants to fly LED-TLL-KBP.

The following flights are available:

1.	LO324	LED-TLL	0910	1005
2.	LO8311	TLL-KBP	1025	1215
3.	LO8313	TLL-KBP	1200	1350

Itineraries will build as follows:

LO324 connects to LO8311 with MCT 3. MCT 3 having filled Next Station Code takes priority over the MCT 2 and airport standard.

Example 12: Default to Operating Carrier MCT

A. New MCT using new fields:

ST/	ATION	CONNE CTION	TIME	ARR CARRIER		ARR FL	IGHT #	DEPARTURE CARRIER			DEPART FLIGHT #		DATE		
ARR	DEPT	STATUS	ннмм	Carrier	Codeshare Indicator	Codeshare Operating	Range Start	Range End	Carrier	Codeshare Indicator	Codeshare Operating	Range Start	Range End	Effective From	Effective To
AMS	AMS	П	0050	KL					KL						
AMS	AMS	П	0130	KL			210	210	KL						
AMS	AMS	I	0050	KL			400	1999	KL			6000	9999		
AMS	AMS	I	0115	KL			566	566	KL					26MAR19	280CT19

Example:

DL codeshare with KL at AMS. DL files no MCT exceptions at AMS. Based on DEI50 filings with DL flights referencing KL operating flights, MCT application will default to operating carrier values

1.	DL 9667	ATL-AMS	1555-0600	operated by KL 0624
2.	DL 0072	ATL-AMS	1740-0815	
3.	DL 9556	AMS-FRA	0950-1105	operated by KL 1765

Airport Standard II MCT - 50 minutes

Itineraries will build as follows:

DL 9667 connecting to DL 9556 defaults to KL to KL at 00:50 based on DEI 50 filing

DL 0072 connecting to DL 9556 defaults to Airport Standard of 00:50 per no applicable exception

Example 13: Default to Operating Carrier MCT

A. New MCT using new fields:

STA ⁻	TATION CONNECT TIME ARR CARRIER		1	I	DEPARTURE CAR	RIER	TERMINAL				
ARR	DEPT	STATUS	ннмм	Carrier	Carrier Codeshare Indicator		Carrier Codeshare Indicator		Codeshare Operating	Arrive	Depart
SVO	SVO	ID	0120	ALL			SU			D	D
SVO	SVO	ID	0130	ALL			SU			E	D
SVO	SVO	ID	0130	ALL			SU			F	D

Example:

DL codeshare with both AF and SU at SVO. DL files no MCT exceptions at SVO. Based on DEI50 filings with DL flights referencing AF and SU operating flights, MCT application will default to operating carrier values.

1.	DL 8614	CDG-SVO	0920-1500	operated by AF
2.	DL 9096	SVO-LED	1750-1910	operated by SU

Itineraries will build as follows:

DL 8614, arriving SVO Terminal E, connects to DL 9026, departing SVO Terminal D, at 1:30 based on operating carrier MCT

Example 14: Filing MCT for Codeshare Flights

A. New MCT using new fields:

STA			TIME			ARR FL	.IGHT #		DEPARTURE CAI	RRIER	DEPART FLIGHT #		
ARR	DEPT	STATUS	ннмм	Carrier	Codeshare Indicator	Codeshare Operating	Range Start	Range End	Carrier	Codeshare Indicator	Codeshare Operating	Range Start	Range End
JFK	JFK	DI	0045	DL					DL				
JFK	JFK	DI	0045	DL					DL			4339	4438
JFK	JFK	DI	0045	DL					DL	Y			
JFK	JFK	DI	0045	DL				DL	Y	VS			
JFK	JFK	DI	0045	DL				DL	Y	VS	4339	4438	

Example:

DL codeshares with VS at JFK. There are multiple options for filing codeshare exceptions; allowing carriers to adjust filing methods over time without impacting current displays.

DL 0040 LAX-JF DL 4373 JFK-LH DL 0401 JFK-LH	R 1830-0630 operated by VS 0004
DL 0040 connecting to DL 0040 connecting to	
 DL to DL DL to DL 4339-443 DL to DL codeshare DL to DL codeshare DL to DL codeshare DL to DL codeshare 	Any DL flight connecting to any DL codeshare flight VS Any DL flight connecting to any DL codeshare flight operated by VS

Example 15: Transition from Flight Number Ranges to Codeshare Operating Carrier

A. New MCT using new fields:

STA	STATION CONNE CTION TIP		TIME	ARR CARRIER			ARR FL	IGHT #		DEPARTURE CAP	RIER	DEPART F	LIGHT #	DATE	
ARR	DEPT	STATUS	ннмм	Carrier	Codeshare Indicator	Codeshare Operating	Range Start	Range End	Carrier	Codeshare Indicator	Codeshare Operating	Range Start	Range End	Effective From	Effective To
JFK	JFK	DI	0045	DL					DL			4339	4438		310CT19
JFK	JFK	DI	0045	DL					DL	Y	VS			01NOV19	
JFK	JFK	DI	0045	DL					DL			7632	7651		310CT19
JFK	JFK	DI	0045	DL					DL	Y	WS			01NOV19	
JFK	JFK	DI	0045	DL					DL			1014	1023		310CT19
JFK	JFK	DI	0045	DL					DL			8261	8729		310CT19
JFK	JFK	DI	0045	DL					DL	Y	AF			01NOV19	

Example:

DL files updates to MCT exceptions removing codeshare flight number ranges, replacing them with the operating carrier code. Replacing flight ranges with the operating carrier reduces the number of filings required to manage MCT exceptions while providing improved clarity related to the intended application of the filing

Delta MCT exceptions for codeshare flights operated by VS, WS, AF.

DL connecting to DL 4339-4438	Replaced by DL connecting to DL operated by VS
DL connecting to DL 7632-7651	Replaced by DL connecting to DL operated by WS
DL connecting to DL 1014-1023/8261-8729	2 filings replaced by 1 filing for DL connecting to DL operated by AF

Example 16: Transition from Flight Number Ranges to Codeshare Operating Carrier

A. New MCT using new fields:

STA	STATION CONNE CTION TIM		TIME		ARR FL	IGHT #		DEPARTURE CAP	RIER	DATE			
ARR	DEPT	STATUS	ннмм	Carrier	Codeshare Indicator	Codeshare Operating	Range Start	Range End	Carrier	Codeshare Indicator	Codeshare Operating	Effective From	Effective To
PEK	PEK	DI	0130	DL			6311	6340	DL				290CT19
PEK	PEK	DI	0130	DL			6782	6791	DL				290CT19
PEK	PEK	DI	0200	DL			6381	6586	DL				290CT19
PEK	PEK	DI	0200	DL			7448	7469	DL				290CT19
PEK	PEK	DI	0200	DL			6341	6380	DL				290CT19
PEK	PEK	DI	0200	DL			6712	6736	DL				290CT19
PEK	PEK	DI	0130	DL					DL	Y	CZ	300CT19	
PEK	PEK	DI	0200	DL					DL	Y	MU	300CT19	
PEK	PEK	DI	0200	DL					DL	Y	FM	300CT19	

Example:

DL files updates to MCT exceptions removing codeshare flight number ranges, replacing them with the operating carrier code. Replacing flight ranges with the operating carrier reduces the number of filings required to manage MCT exceptions while providing improved clarity related to the intended application of the filing

Delta MCT exceptions for codeshare flights operated by CZ, MU, FM.

1. DL 129 SEA-PEK1700-1955Arrives Terminal 22. DL 7825 PEK-CAN2130-0050operated by CZDeparts Terminal 2

PEK Airport Standard for ID T2-T2: 2:00 hours

DL marketed flight number ranges replaced by Codeshare Indicator and Codeshare Operating Carrier codes.

DL connects to DL* operated by CZ at 1:30 for dates beyond 30Oct19 instead of reverting to Airport Standard.

Example 17: MCT Exceptions by Equipment

A. New MCT using new fields:

STA	STATION CONNE TIME ARR CARRIER			I	DEPARTURE CAI	RRIER	AIRCRA	FT ТҮРЕ	AIRCRAFT BODY (W/N)				
ARR	DEPT	STATUS	ннмм	Carrier	Carrier Codeshare Codeshare Indicator Operating		Carrier	Codeshare Indicator	Codeshare Operating	Arrive	Depart	Arrive	Depart
FRA	FRA	II	0200	ZZ			ZZ				BUS		
FRA	FRA	II	0200	ZZ			ZZ				TRN		
FRA	FRA	II	0100	ZZ			ZZ						W
FRA	FRA	II	0055	ZZ	ZZ		ZZ					N	w
FRA	FRA	Ш	0130	ZZ	ZZ			ZZ					

Example:

Carrier ZZ implements MCT exceptions based on the type of equipment used in a connection

Any ZZ flight connects to a ZZ flight operated by BUS at 02:00

Any ZZ flight connects to a ZZ flight operated by TRN at 02:00

Any ZZ flight connects to any ZZ wide body flight at 1:00

Any narrow body ZZ flight connects to any wide body ZZ flight at 00:55

ZZ flight on 380 aircraft connects to any narrow body ZZ flight at 01:30

ZZ flight on a 380 aircraft connects to a BUS departure at 2:00

ZZ flight on a 380 aircraft connects to a TRN departure at 2:00

ZZ flight on a 380 aircraft connects to a wide body departure at 1:00

Example 18: Dates - Date Range

A. New MCT using new fields:

ST/	ATION	CONNE CTION	TIME		ARR CARRIER			DEPARTURE CAP	RIER	DATE		
ARR	DEPT	STATUS	ннмм	Carrier	Carrier Codeshare Indicator		Carrier	Codeshare Indicator	Codeshare Operating	Effective From	Effective To	
LAX	LAX	DD	0040	ZZ			ZZ				26MAR19	
LAX	LAX	DD	0045	ZZ			ZZ			27MAR19	260CT19	
LAX	LAX	DD	0040	ZZ	ZZ		ZZ			270CT18	24MAR19	
LAX	LAX	DD	0045	ZZ			ZZ			25MAR19	270CT19	

Date Range

ZZ files an exception to increase online MCT during the summer months

Carrier ZZ must file an Effective From and Effective To dates in the exception; creating the date break for the general MCT increase.

Example 19: How do I use (Next/Previous) station, state, country or region? -

Country Level: All Carriers

A. New MCT using new fields:

STATION		CONNECT ION	TIME	ARR CARRIER			DEPARTURE CARRIER			SUPPRESSIONS				DATE	
ARR	DEPT	STATUS	ннмм	Carrier	Codeshare Indicator	Codeshare Operating	Carrier	Codeshare Indicator	Codeshare Operating	Suppression Indicator (Y/N)	Region	Country	State	Effective From	Effective To
		DD		DL						Y		US		290CT19	
		DI		DL						Y		US		290CT19	
		ID		DL						Y		US		290CT19	
		Ш		DL						Y		US		290CT19	
		DD					DL			Y		US		290CT19	
		DI					DL			Y		US		290CT19	
		ID					DL			Y		US		290CT19	
		Ш					DL			Y		US		290CT19	
ATL	ATL	DD	0045	DL			DL							290CT19	
JFK	JFK	DD	0045	DL			DL							290CT19	
LAX	LAX	DD	0045	DL			DL							290CT19	
SEA	SEA	DD	0045	DL			DL							290CT19	
DTW	DTW	DD	0045	DL			DL							290CT19	
MSP	MSP	DD	0045	DL			DL							290CT19	
SEA	SEA	DD	0055	WS			DL							290CT19	
LGA	LGA	DD	0055	WS			DL							290CT19	
JFK	JFK	DD	0055	WS			DL							290CT19	

DL files suppression for all connections in the US for DD, DI, ID, II

- Includes DL as either the Arrival or Departure Carrier (Exception must be filed in both directions and for each connection type)
- Filing includes DL-DL connections and overrides connections using the Airport Standard
- Limits ability for schedules to connect passengers over cities where processes and facilities do not support connecting traffic

DL also files exceptions for carrier specific MCT which will override the US Suppression

• Exceptions provide carrier with the ability to specify which cities they will be able to support connecting traffic

DL 2541 ATL-DSM / DL 3766 DSM-MSP	Systems will not build schedule as connections are not supported via DSM due to DD suppression
WS 3652 YUL-BOS / DL 1880 BOS-ATL	Systems will not build schedule as WS-DL interline connections are not supported due to DD suppression and not covered by WS-DL interline exception
DL 5439 MOB-ATL / DL 1557 ATL-MSP	Systems will build connections via ATL due to 00:45 minute exception for ATL overriding the DD suppression
WS 1208 YYZ-LGA / DL 1346 LGA-ATL	Systems will build connections via LGA due to 00:55 minute interline exception for LGA overriding the DD suppression
All other DI, ID, II connections	As illustrated above, no DI, ID, II connections will be built as no overriding exceptions are filed

Example 20: How do I use (Next/Previous) station, state, country or region?

Region Levels: Between Countries

A. New MCT using new fields:

STA	TION	CONNE CTION	TIME	ARR CARRIER		DEPARTURE CARRIER			COUNTRY		REGION		SUPPRESSIONS				
ARR	DEPT	STATUS	ннмм	Carrier	Codeshare Indicator	Codeshare Operating	Carrier	Codeshare Indicator	Codeshare Operating	Prev	Next	Prev	Next	Suppression Indicator (Y/N)	Region	Country	State
		II		ZZ			ALL		US	KR				Y	EUR		
		П		ALL			ZZ		KR	US				Y	EUR		
		II		ZZ			ALL		US	FR				Y	JAK		
		П		ALL			ZZ		FR	US				Y	JAK		

ZZ files a suppression for all connections between the US and KR and the US and FR

- ZZ files a suppression for flights between the US and KR when connecting in EUR
 Suppression pushes connections over Pacific routings instead of Atlantic routings
- ZZ files a suppression for flights between the US and FR when connecting via JAK (Japan/Korea)
 Connections could be built via other Pacific points or over Atlantic routings
- ZZ files the suppression using Indicator A which suppresses both online and interline connections

ZZ LAX-CDG GG CDG-ICN	Interline connection does not build via CDG
ZZ LAX-FRA ZZ FRA-ICN	Online connection does not build via FRA
ZZ ORD-NRT YY NRT-CDG	Interline connection does not build via NRT
ZZ ORD-ICN KK ICN-CDG	Interline connection does not build via ICN
ZZ SEA-PEK CH PEK-CDG	Interline connection may build as not restricted by MCT suppression

Example 21: How do I use (Next/Previous) station, state, country or region?

Region Levels: Restricting circuitous routings

A. New MCT using new fields:

CONNECTION	TIME	ARR CARRIER			1	DEPARTURE CARRIER			rion	STATE		
STATUS	ннмм	Carrier	Codeshare Indicator	Codeshare Operating	Carrier	Codeshare Indicator	Codeshare Operating	Prev	Next	Prev	Next	
DD		DL			ALL					GA	FL	
DD		DL			ALL					GA	FL	
DD		DL			ALL					FL	UT	
DD		DL			ALL			MSY			TX	

	DATE				
Suppression Indicator (Y/N)	Region	Country	State	Effective From	Effective From
Y			NY		
Y			MA		
Y			NY	01JUN18	30JUN18
Y					

- DL files geographic suppressions to restrict circuitous routings
 - DL files to restricts connections between Georgia and Florida from building when the connection is in New York or Massachusetts
 - DL files to restrict connections between Florida and Utah from building when the connection is in New York but only during the month of June 2018
 - o DL files to restrict all interline connections between MSY and the state of Texas

DL ATL-JFK	DL JFK-MCO	Schedule does not build due to connection in NY
DL ATL-BOS	DL BOS-DAB	Schedule does not build due to connection in MA
DL SAV-ATL	DL ATL-MIA	Schedule may build due to connection not restricted in GA
DL MCO-JFK	DL JFK-SLC	Schedule may build except during the month of June 2018
DL MSY-ATL	DL ATL-SAT	Online connections are permitted
DL MSY-ATL	AA ATL-DFW	Interline Connections are suppressed

Example 22: File Global Suppression for Codeshare except at a Specific Station

_	А.	INCW		using n	ising new neids.											
					TIME	ARR CARRIER			DEPARTURE CARRIER				su	PPRESSIONS		
	MCT#	ARR	<u>DEPT</u>	<u>STATUS</u>	<u>ннмм</u>	<u>Carrier</u>	<u>Codeshare</u> Indicator	<u>Codeshare</u> <u>Operating</u>	<u>Carrier</u>	<u>Codeshare</u> <u>Indicator</u>	<u>Codeshare</u> <u>Operating</u>	Suppression Indicator (Y/N)	<u>Region</u>	<u>Country</u>	<u>State</u>	
	1			=		AA	Y		AA	Y		Y				
	2	JFK	JFK	II	0200	AA	Y		AA	Y		Ν				

A. New MCT using new fields:

To suppress connections AA marketing onto AA Marketing, globally, but permitting in DFW.

The following flights are available:

AA6134 (BA113)	LHR-JFK	1615	1915
AA8905 (CX865)	JFK-YVR	2150	0050
AA8645 (IB6251)	MAD-JFK	1210	1420
AA8962 (CX865)	JFK-YVR	2150	0050
AA6128 (BA49)	LHR-SEA	1525	1710
AA7501 (AS2508)	SEA-YVR	2310	2357

The following itineraries will build:

Segments 1 and 2 with MCT 2 Segments 3 and 4 with MCT 2

The following itineraries will *not* build:

Segments 5 and 6 because of MCT 1

Because carrier AA has filed a global codeshare to codeshare suppression, carrier AA has to file a MCT exception at the stations where carrier AA wants to allow codeshare to codeshare connections.

Example 23: How do I file a time exception? Basic time xxxx (it is hours and minutes now)

Α.	New	МСТ	using	new	fields:	
----	-----	-----	-------	-----	---------	--

ACTION INDICATOR	STAT	ΓΙΟΝ	CONNECTION	TIME	ARR CARRIER			ARR FL	.IGHT #	DEPARTURE CARRIER			
(A/D)	ARR	DEPT	STATUS	ннмм	Carrier	Codeshare Indicator	Codeshare Operating	Range Start	Range End	Carrier	Codeshare Indicator	Codeshare Operating	
А	ANU	ANU	DI	0115						VS			
А	ANU	ANU	ID	0115	VS								
A	ANU	ANU	Ш	0100						VS			

Files exception to the standard IATA's at ANU airport

The following flights are available

1. LGWANU VS033 1000 1345

2. ANUBGI LI565 1450 1615

3. ANUBGI LI521 1500 1625

The following flight will build

Segments 1 and 3 as built for 1 Hour and 15minutes ID

Example 24: How do I file MCT suppression?

Basis – Carrier to carrier

Emphasis on Y Indicator vs. 999/19:59 Time Station Exception (not set up to transfer passengers)

Α.	Curre	ent MC	Т:					
AIRPO	RT		МСТ	CARRIER				
Arr	Dpt	Con		Arr	Dpt			
Apt	Apt	Тур		Car	Car			
LNK	LNK	DD	19:59	UA	UA			
AIRPO	RT		МСТ	CARRI	ER			
Arr	Dpt	Con		Arr	Dpt			
Apt	Apt	Тур		Car	Car			
LNK	LNK	DD	999	UA	UA			

B. New MCT using new fields:

м	STA	TION	CONNECTION	TIME	ARR	CARRIER	DEPARTURE CARRIER					Suppressions				
С Т #	ARR	DEPT	STATUS	ннмм	Carrie r	Codeshare Indicator	Codeshare Operating	Carrie r	Codeshare Indicator	Codeshare Operating	Suppression Indicator (Y/N)	Region	Country	Stat e		
1	LNK	LNK	DD		UA			UA			Y					

Carrier wants to suppress UA to UA connections in Station

1.	UA 4862	ORD-LNK	0857-1043
2.	UA 4739	LNK-DEN	1255-1325

Following itinerary will not build:

Segments 1 and 2 with MCT 1

Example 25: How do I file MCT suppression?

By Region

A. New MCT using new fields:

м	STA	TION	CONNECT ION	TIME		ARR CARRIER			DEPARTURE CARRIER			ION	Suppressions			
т #	ARR	DEPT	STATUS	ннмм	Carrier	Codeshare Indicator	Codeshare Operating	Carrier	Codeshar e Indicator	Codeshare Operating	Prev	Next	Suppression Indicator (Y/N)	Region	Country	State
1	BCN	BCN	П		UA			VY				EUR	Y			
2	BCN	BCN	П		VY			UA			EUR		Y			
3	BCN	BCN	П	0045	UA			VY					Ν			
4	BCN	BCN	П	0045	VY			UA					Ν			

Carrier wants to suppress connections to Region-EUR while allowing connections outside specified Region.

1.	VY 7845 TLV-BCN	0640-1020
2.	VY 6109 FCO-BCN	0705-0855
3.	VY 7460 AMS-BCN	0725-0940
4.	UA 0121 BCN-EWR	1200-1445

Following itinerary will build:

Segments 1 and 4 with MCT 4

Following itineraries will not build:

Segments 2 and 4 due to MCT 2 Segments 3 and 4 due to MCT 2

Example 26: How do I file MCT suppression? Basis – Carrier to carrier –

By Country

A. New MCT using new fields:

м	STA	TION	CONNECT ION	TIME		ARR CARRIER		ARR FL	.IGHT #	C	EPARTURE CAP	RIER	
т #	ARR	DEPT	STATUS	ннмм	Carrier	Codeshare Indicator	Codeshare Operating	Range Start	Range End	Carrier	Codeshare Indicator	Codeshare Operating	
1	GUM	GUM	Ш		UA			0190	0193	UA			
2	GUM	GUM	Ш	0030	UA					UA			

DEPAF FLIG	-	COUN	TRY	REG	ION		Suppressi	ons	
Range Start			Ne xt	Prev	Next	Suppression Indicator (Y/N)	Region	Country	State
			US			Y			
						N			

- 1. UA 0193 MNL-GUM 2145-0350
- 2. UA 0184 MNL-GUM 2330-0530
- 3. UA 0174 GUM-SPN 0700-0745
- 4. UA 0200 GUM-HNL 0640-1800

Carrier wants to suppress connection from Flight Range 0190-0193 to the country of United States.

Following itinerary will build:

Segments 1 and 3 with MCT 2 Segments 2 and 3 with MCT 2 Segments 2 and 4 with MCT 2

Following itineraries will not build:

Segments 1 and 4 due to MCT 1

Example 27: How do I file MCT suppression?

Basis – Carrier to carrier – by State

A. New MCT using new fields:

M	STAT	ΓΙΟΝ	CONNECTION	TIME		ARR CARRIE	R	D	EPARTURE CA	RRIER	
т #	ARR	DEPT	STATUS	ннмм	Carrier	Codeshare Indicator	Codeshare Operating	Carrier	Codeshare Indicator	Codeshare Operating	
1	мсо	мсо	DD		UA			UA			
2	мсо	мсо	DD		UA			UA			

	ST/	ATE	COU	NTRY		Suppressi	ons	
	Prev	Next	Prev	Next	Suppression Indicator (Y/N)	Region	Country	State
	NJ	IL	US	US	Y			
	IL	NJ	US	US	Y			

Carrier wants to suppress State to State connections.

- 1. UA 1939 EWR-MCO 0730-1005
- 2. UA 0633 MCO-ORD 1110-1300
- 3. UA 0654 ORD-MCO 0610-0950
- 4. UA 0371 MCO-EWR 1040-1325

Following itineraries will not build:

Segments 1 and 2 due to MCT 1 Segments 3 and 4 due to MCT 2

Example 28:

How can I use suppression on a global scale?

Codeshare

A. New MCT using new fields:

м	STAT	ΓΙΟΝ	CONNECTIO N	TIME		ARR CARRI	ER	DE	PARTURE CA	RRIER		Suppress	ions	
С Т #	ARR	DEP T	STATUS	ннм М	Carrie r	Codeshar e Indicator	Codeshar e Operatin g	Carrie r	Codeshar e Indicator	Codeshar e Operatin g	Suppressi on Indicator (Y/N)	Regio n	Countr Y	Stat e
1			DD					UA	Y	EI	Y			
2			DD		UA	Y	EI				Y			
3			DI					UA	Y	EI	Y			
4			DI		UA	Y	EI				Y			
5			ID					UA	Y	EI	Y			
6			ID		UA	Y	EI				Y			
7			Ш					UA	Y	EI	Y			
8			Ш		UA	Y	EI				Y			
9	BOS	BOS	DI	0100	UA			UA	Y	EI	Ν			

1. UA 0532 ORD-BOS 1126-1441

2. AA 1530 ORD-BOS 1319-1640

3. UA 7636 BOS-DUB 1745-0455 (DEI50 = EI0136)

4. LH 0977 DUB-FRA 0910-1205

Following itinerary will build:

Segments 1 and 3 with MCT 9

Following itineraries will not build:

Segments 2 and 3 due to Global Suppression MCT 3 Segments 3 and 4 due to Global Suppression MCT 8

Example 29: How do I use (Next/Previous) station, state, country or region?

Station - Country

A. New MCT using new fields:

M	STAT	ΓΙΟΝ	CONNECTION	TIME		ARR CARRIE	R	D	EPARTURE CA	RRIER	STA	ΓΙΟΝ	
т #	ARR	DEPT	STATUS	ннмм	Carrier	Codeshare Indicator	Codeshare Operating	Carrier	Codeshare Indicator	Codeshare Operating	Prev	Next	
1	GUM	GUM	Ш	0200	UA			UA			SPN		
2	GUM	GUM	Ш	0030	UA			UA					

	cou	NTRY		Suppressi	ons	
	Prev	Next	Suppression Indicator (Y/N)	Region	Country	State
		PH	Ν			
			Ν			

1.	UA 6398 SPN-GUM	1625-1715
~		

- 2. UA 6400 SPN-GUM 1755-1845
- 3. UA 0183 GUM-MNL 1920-2110
- 4. UA 0196 GUM-NRT 1930-2120

Following itinerary will build:

Segments 1 and 3 with MCT 1 Segments 1 and 4 with MCT 2 Segments 2 and 4 with MCT 2

Following itineraries will not build:

Segments 2 and 3 due to MCT 1 UA flights from SPN to the Philippines require 2 hours.

Example 30: How do I use (Next/Previous) station, state, country or region?

Station - Country

A. New MCT using new fields:

STAT	ΓΙΟΝ	CONNECT ION	TIME		ARR CARRIEF	ł	ARR FL	IGHT #	ſ	DEPARTURE CAR	RIER	DEPART F	LIGHT #	
ARR	DEPT	STATUS	ннмм	Carrier	Codeshare Indicator	Codeshare Operating	Range Start	Range End	Carrier	Codeshare Indicator	Codeshare Operating	Range Start	Range End	
MAN	MAN	ID	0130	VS	Y				VS	Y				
MAN	MAN	DI	0130	VS	Y				VS	Y				
MAN	MAN	П	0130	VS	VS Y				VS	Y				

	RMINAL	STAT	FION	ST	ATE	COUN	ITRY
Arrive	Depart	Prev	Next	Prev	Next	Prev	Next
						US	
							US
						US	US

Files exception to the standard IATA's in MAN for VS and VS* from international flights in the USA

The following flights are available

- 1 VS 076 MCO MAN 1830 0735
- 2 BA1387 MAN LHR 0840 0950
- 3 BA1389 MAN LHR 0945 1055

The following itineraries will build:

Segments 1 & 3

They build because the connection is coming from the US

Example 31:

How do I use (Next/Previous) station, state, country or region?

Station – Country

A. New MCT using new fields:

M	STAT	TION	CONNECTION	TIME		ARR CARRIE	R	D	EPARTURE CA	RRIER	
т #	ARR	DEPT	STATUS	ннмм	Carrier	Codeshare Indicator	Codeshare Operating	Carrier	Codeshare Indicator	Codeshare Operating	
1	GUM	GUM	=	0200	UA			UA			
2	GUM	GUM	II	0030	UA			UA			

STA	TION	COU	NTRY		Suppressi	ions	
Prev	Next	Prev Next		Suppression Indicator (Y/N)	Region	Country	State
	NRT	FM		Ν			
				Ν			

- 1. UA 0186 YAP-GUM 0155-0325
- 2. UA 0188 TKK-GUM 0355-0535
- 3. UA 6394 SPN-GUM 0430-0515
- 4. UA 0828 GUM-NRT 0700-0955

Following itineraries will build:

Segments 1 and 4 with MCT 1 Segments 3 and 4 with MCT 2

Following itinerary will not build:

Segment 2 and 4 due to MCT 1

UA flights from Federated States of Micronesia to NRT require 2 hours.

Example 32: How do I file a flight specific (1 flight) MCT?

A. New MCT using new fields:

M	STA	TION	CONNECTION	TIME				ARR FL	IGHT #	D	EPARTURE CA	RRIER	
т #	ARR	DEPT	STATUS	ннмм	Carrier	Codeshare Indicator	Codeshare Operating	Range Start	Range End	Carrier	Codeshare Indicator	Codeshare Operating	
1	LAX	LAX	ID	0130	UA			5210	5210	UA			
2	LAX	LAX	ID	0110	UA					UA			

	RTURE HT #		Suppressi	ons	
Range Start	Range End	Suppression Indicator (Y/N)	Region	Country	State
		N			
		N			

- 1. UA 5210 BJX-LAX 0700-0850
- 2. UA 0708 LAX-SFO 1000-1133
- 3. UA 1845 LAX-SFO 1124-1257

Following itinerary will build:

Segments 1 and 3 with MCT 1 or 2

Following itinerary will not build:

Segment 1 and 2 due to MCT 1

UA5210 requires 01:30

Example 33: How do I file a flight range and sub-set flight range?

Your airline should first review how to default to your codeshare operating carrier. Then, if you need to still file a flight range you need to be aware overlapping duplicates are not allowed

A. New MCT using new fields:

м	STA	TION	CONNECTION	TIME		ARR CARRIE	R	ARR FL	IGHT #	D	EPARTURE CA	RRIER	
т #	ARR	DEPT	STATUS	ннмм	Carrier	Codeshare Indicator	Codeshare Operating	Range Start	Range End	Carrier	Codeshare Indicator	Codeshare Operating	
1	IAD	IAD	ID	0145	UA	Y	LH	8717	8720	UA			
2	IAD	IAD	ID	0115	UA	Y	LH	8715	9614	UA			
3	IAD	IAD	ID	0145	UA	Y	LH	8713	8720	UA			

	RTURE HT #		Suppressi	ons	
Range Start	Range End	Suppression Indicator (Y/N)	Region	Country	State
		N			
		N			
		Ν			

Carrier wants subset Flight Range of 8717-8720 to have a different MCT than the larger Flight Range

- 1. UA 8818 FRA-IAD 1030-1315
- (DEI 50 = LH416)
- 2. UA 8827 FRA-IAD 1315-1600 (DEI 50 = LH418)
- 3. UA 4314 IAD-CLE 1435-1600
- 4. UA 4941 IAD-CLE 1724-1852

MCT 3 is not valid and will be rejected due to overlapping Flight Ranges of both MCT 1 and MCT 2

Following itineraries will build:

Segments 1 and 4 with MCT 1 Segments 2 and 4 with MCT 2

Following itinerary will not build:

Segment 1 and 3 due to MCT 1

Example 34:

How can I use suppression on a global scale? Codeshare - I only want to connect with my own partner carriers?

A. New MCT using new fields:

STA	TION	CONNECTION	TIME		ARR CARRIE	R		DEPARTURE CAI	RIER
ARR	DEPT	STATUS	ннмм	Carrier	Codeshare Indicator	Codeshare Operating	Carrier	Codeshare Indicator	Codeshare Operating
				VS					
							VS		
ATL	ATL	П	0125	VS	Y				
ATL	ATL	ID	0125	VS	Υ				
ATL	ATL	DI	0040	VS	Y				
ATL	ATL	П	0125				VS	Y	
ATL	ATL	ID	0125				VS	Y	
ATL	ATL	DI	0040				VS	Y	

STA	TION	ST	ATE	cou	NTRY		SUPPRES	SIONS		DA	TE
Prev	Next	Prev	Next	Prev	Next	Suppression Indicator Region Country State (Y/N)				Effective From	Effective To
						Y					
						Y					

This allows VS to suppress all connections in ATL except when connecting to VS or VS* flights

The following flights are available:

1.	VS0103	LHR-ATL (market)	1100	1530 (time)
2.	VS4832	ATL-JFK (market)	1705	1950 (time)
3.	B6720	ATL-JFK (market)	1825	2045 (time)

The following itineraries will build:

Segments 1 and 2 with MCT 4

The following itineraries will not build: (provide which segment will not build)

Segments 1 and 3 because of MCT 1 as the carrier suppression is on for ATL for all carrier exception VS and VS, including marketing codeshares

Because carrier VS has filed a global suppression to all airlines, VS has to file a MCT exception at the stations where it want to allow connections.

Example 35:

How do I use (Next/Previous) station, state, country or region?

Station – State

A. New MCT using new fields:

STA	TION	CONNECTION	TIME		ARR CARRIE	R	ARR FLI	GHT #		DEPARTURE CA	RRIER	
ARR	DEPT	STATUS	ннмм	Carrier	Codeshare Indicator	Codeshare Operating	Range Start	Range End	Carrier	Codeshare Indicator	Codeshare Operating	
LHR	LHR	ID	0200	VS	Y				VS	Y		
LHR	LHR	DI	0200	VS	Y				VS	Y		
LHR	LHR	II	0200	VS	Y				VS	Y		
LHR	LHR	ID	0100	VS	Y				VS	Y		
LHR	LHR	DI	0100	VS Y					VS	Y		
LHR	LHR	II	0100	VS	Y				VS	Y		

 DEPART F	LIGHT #	TERMINAL		STA	ΓΙΟΝ	ST/	ATE	cou	NTRY	REGION	
Range Start	Range End	Arrive	Depart	Prev	Next	Prev	Next	Prev	Next	Prev	Next
						NY					
							NY				
						NY	NY				

Files exception to the standard IATA's in LHR for VS and VS* from international flights in the NY State

The following flights are available

- 1 VS0006 MIALHR 0600 2000
- 2 VS0026 JFKLHR 0815 2010
- 3 VS0300 LHRDEL 2150 1055

The following itineraries will build:

Segments 2 & 3 will build Segments 1 & 3 will not build as it is not arriving from NY State

Example 36: How do I use (Next/Previous) station, state, country or region?

Station - Region

A. New MCT using new fields:

STA	ΓΙΟΝ	CONNECTION	TIME		ARR CARRIE	R	ARR FL	IGHT #	D	EPARTURE CA	RRIER	
ARR	DEPT	STATUS	ннмм	Carrier	Codeshare Codeshare Indicator Operating		Range Start	Range End	Carrier	Codeshare Indicator	Codeshare Operating	
MAN	MAN	ID	0130	VS	Y				VS	Y		
MAN	MAN	DI	0130	VS	S Y				VS	Y		

DEPART	FLIGHT #	TERMINAL		STA	TION	ST	ATE	COUNTRY		REGION	
Range Start	Range End	Arrive	Depart	Prev	Next	Prev	Next	Prev	Next	Prev	Next
										CAR	
											CAR

Files exception to the standard IATA's in MAN for VS* and VS* from international flights in the CAR

The following flights are available

- 1. VS*8481 SOUMAN 1035 1130
- 2. VS 0077 MANBGI 1300 1655
- 3. VS 0127 MANJFK 1305 1500

The following itineraries will build:

Segments 1 & 2 will build

Segments 1 & 3 will not build as it is not departing to CAR region

Example 37: How do I file MCT suppression for ALL Carriers?

New MCT using new fields:

Carrier wants to suppress ALL connections including themselves.

м	STAT	ION	CONNECTION	TIME		ARR CARRIE	R	D	EPARTURE CA	RRIER	SUPPRESSIONS
С Т #	ARR	DEPT	STATUS	ннмм	Carrier	Codeshare Indicator	Codeshare Operating	Carrier	Codeshare Indicator	Codeshare Operating	Suppression Indicator (Y/N)
1	ABE	ABE	DD					UA	Y		Y
2	ABE	ABE	DD					UA			Y
3	ABE	ABE	DD		UA	Y					Y
4	ABE	ABE	DD		UA						Y
5	ABE	ABE	DD	0020							Ν

- 1. UA 8333 YUL-ABE 1515-1645 DEI50 = AC, DEI220 = ID
- 2. UA 4862 EWR-ABE 1515-1640
- 3. UA 3982 ABE-EWR 1730-1850
- 4. DL 4249 ABE-DTW 1735-1923
- 5. AA 5140 ABE-CLT 1859-2107

Following itineraries will not build:

Segments 1 and 3 with MCT 3 Segments 2 and 3 with MCT 4 Segments 3 and 4 with MCT 2 Segments 3 and 5 with MCT 2

Example 38: How do I file MCT suppression for ALL Carriers?

Station Exception with Existing MCT's

New MCT using new fields:

Carrier wants to suppress ALL connections including themselves,

Existing MCT's

STA	TION	CONNECTION	TIME		ARR CARRIE	R	D	EPARTURE CA	RRIER	SUPPRESSIONS
ARR	DEPT	STATUS		Carrier	Codeshare Indicator	Codeshare Operating	Carrier	Codeshare Indicator	Codeshare Operating	Suppression Indicator (Y/N)
ABE	ABE	DD	30				AA			Ν
ABE	ABE	DD	30	AA						Ν
ABE	ABE	DD	20							

New Station Carrier Suppression

М	STA	TION	CONNECTION	TIME		ARR CARRIE	R	D	EPARTURE CA	RRIER	SUPPRESSIONS
С Т #	ARR	DEPT	STATUS	ннмм	Carrier	Codeshare Indicator	Codeshare Operating	Carrier	Codeshare Indicator	Codeshare Operating	Suppression Indicator (Y/N)
1	ABE	ABE	DD		UA	Y		AA			Y
2	ABE	ABE	DD		UA			AA			Y
3	ABE	ABE	DD	0030				AA			Ν
4	ABE	ABE	DD					UA	Y		Y
5	ABE	ABE	DD					UA			Y
6	ABE	ABE	DD	0030	AA						Ν
7	ABE	ABE	DD		UA	Y					Y
8	ABE	ABE	DD		UA						Y

- 1. UA 4862 EWR-ABE 1515-1640
- 2. UA 3982 ABE-ORD 1730-1850
- 3. DL 4249 ABE-DTW 1735-1923
- 4. AA 5140 ABE-CLT 1859-2107

Following itineraries will not build:

Segments 1 and 2 with MCT 5 Segments 1 and 3 with MCT 5 Segments 1 and 4 with MCT 2

Example 39: How do I file MCT suppression for ALL Carriers?

By Region

New MCT using new fields:

Carrier wants to suppress ALL connections including themselves from Philippines to North America.

м	STAT	ΓΙΟΝ	CON NECT ION	TIME		ARR CARRIE	R	DI	PARTURE CARF	RIER	coui	NTRY	REC	SION	SUPPRESSIO NS
т #	ARR	DEPT	STAT US	ннмм	Carrier	Codeshare Codeshare Indicator Operating		Carrier	arrier Codeshare Codeshare Indicator Operati			Next	Prev Next		Suppression Indicator (Y/N)
1	GUM	GUM	Ш					UA			PH			NOA	Y
2	GUM	GUM	Ш					UA	Y		PH			NOA	Y
3	GUM	GUM	Ш	0115											N

1. UA 0184 MNL-GUM 2225-0425

2. PR 0110 MNL-GUM 2245-0445

3. UA 0200 GUM-HNL 0640-1800

4. UA 0828 GUM-NRT 0700-0955

Following itineraries will build:

Segments 1 and 4 with MCT 3 Segments 2 and 4 with MCT 3

Following itineraries will not build:

Segments 1 and 3 with MCT 1 Segments 2 and 3 with MCT 1

Example 40: How do I file MCT suppression for ALL Carriers?

By Country

New MCT using new fields:

Carrier wants to suppress ALL connections including themselves in Station for Country Mexico

м	STA	TION	CONNEC TION	TIME		ARR CARRIER		ſ	DEPARTURE CAR	RIER	cou	INTRY	REG	GION	SUPPRESSIONS
т #	ARR	DEPT	STATUS	ннмм	Carrier Codeshare Indicator		Codeshare Operating	Carrier	Carrier Codeshare Indicator		Prev	Next	Prev	Next	Suppression Indicator (Y/N)
1	AUS	AUS	DI					UA	Y			MX			Y
2	AUS	AUS	DI					UA				MX			Y
3	AUS	AUS	DI		UA	Y						MX			Y
4	AUS	AUS	DI		UA							MX			Y
5	AUS	AUS	DI	0100											Ν

1.	DL 2397 MSP-AUS	0730-1015
2.	UA 4862 DEN-AUS	0800-1100
3.	UA 1003 AUS-CUN	1200-1430

4. AM 2687 AUS-MEX 1350-1615

All itineraries will not build.

Example 41: How do I file MCT suppression for ALL Carriers?

By State

New MCT using new fields:

Carrier wants to suppress ALL connections including themselves in Station from District of Columbia to Texas

м	STA	ΓΙΟΝ	CONNECTI ON	TIME		ARR CARRIEF	ł	I	DEPARTURE CAI	RRIER	ST/	ATE	SUPPRESSIONS
т #	ARR	DEPT	STATUS	ннмм	Carrier Codeshare Indicator		Codeshare Operating	Carrier	Codeshare Indicator	Codeshare Operating	Prev	Next	Suppression Indicator (Y/N)
1	MCO	MCO	DD					UA	Y		DC	ТΧ	Y
2	MCO	MCO	DD					UA			DC	ТΧ	Y
3	MCO	MCO	DD		UA	Y					DC	ТΧ	Y
4	MCO	MCO	DD		UA						DC	ТΧ	Y
5	МСО	мсо	DD	0055									Ν

- 1. F9 1623 IAD-MCO 0600 0820
- 2. B6 1223 DCA-MCO 0805-1030
- 3. UA 0778 IAD-MCO 0855-1110
- 4. UA 1230 MCO-IAH 1210-1340
- 5. NK 0713 MCO-IAH 1225-1406

All itineraries will not build.

Example 42: How do I file a time exception?

19:59/999 will no longer suppress connections from being build and will be rejected. (When filing MCT Suppressions, the time is no longer required; the field must be blank

м	STA	TION	CONNECT ION	TIME		ARR CARRIE	R	1	DEPARTURE CAR	RIER		SUPPR	RESSIONS	
CT #	ARR	<u>DEPT</u>	<u>STATUS</u>	<u>HHMM</u>			<u>Codeshare</u> Operating	<u>Carrier</u>	<u>Codeshare</u> Indicator	<u>Codeshare</u> Operating	<u>Suppression</u> Indicator (Y/N)	<u>Region</u>	<u>Country</u>	<u>State</u>
1			ID		AA						Y		CU	
2			Ш		AA						Y		CU	
3			DI					AA			Y		CU	
4			Ш					AA			Y		CU	

A. New MCT using new fields:

Time field no longer required (999/19:59 will no longer suppress connections from being build and will be rejected).

Example 43: How does the Connection Building Filter work?

A. Using the new Connection – Building Filter submission template, Carrier ZZ only wants to build connections with its Interline and Codeshare Partners XX and YY

Submitting Carrier	ZZ	
Interline and Codeshare Partners	XX	YY

When carrier ZZ supplies a Connection-Building Filter partner list above, only those carriers listed, XX and YY will be considered for connection building and subject to the hierarchy rules. Carriers not listed will never be considered for connection building and the hierarchy rules will not apply. If connections can build between carriers, then the hierarchy rules listed in IATA SSIM Chapter 8 will apply. This applies to both marketing and/or operating carrier identified in the DEI50.

All on-line connections for the submitting carrier ZZ can build.

If carriers YY and/or ZZ also file partnership lists, then XX must be included in order build connections. If they do not choose to file a partnership list, then XX will build connections with them as supplied in its in its partnership list above.

Example 44: What is the time limit for filing MCTs (MCT time column)?

Carriers can file MCTs up to 9959 (99 hours and 59 minutes) in the MCT time column (HHMM).

MCTs are permitted above 24 hours but connections are not guaranteed to build. Carriers will need to check with each system provider on how the system builds connections. Most systems do not build connections over 24 hours (will build as two separate segments).

	STAT	ΓΙΟΝ	CONNECTION	TIME	ARRIVAL CARRIER			D	EPARTURE CAI	RRIER		SUPPRESSIONS				
MCT#	ARR	DEPT	STATUS	ннмм	Carrier	Codeshare Carrier Indicator		Carrier	Codeshare Indicator	Codeshare Operating	Suppression Indicator (Y/N)	Region	Country	State		
1	CCC	CCC	11	2400				ZZ			Ν					
2	DDD	DDD	II	3000				ZZ			Ν					
3	EEE	EEE	II	9959				ZZ			Ν					

Example 45: How to best file a global suppression (recommendations)?

Carrier wants to globally suppress all connections with next station.

However, the carrier does not operate at all global stations. The carrier only operates from a few specific countries/regions to SIN.

It is recommended the carrier to file suppressions more specific to the market to cover all their operations going to SIN. Data aggregators to suggest the carrier to file a geographical suppression or station specific suppression instead of a global suppression.

- A. The carrier filed the following global suppression to suppress All carriers' international flights connecting to ZZ international flights going to SIN. This carrier has flights from SWP, SEA, and JAK but does not have flights from EUR, NOA, and CAR.
- B. The following MCT exists

	STAT	ΓΙΟΝ	CONNECTION	TIME					EPARTURE CAR	RIER	STA	ΓΙΟΝ	SUPPRESSIONS				
						Codeshare Codeshare			Codeshare	Codeshare			Suppression Indicator				
MCT#	ARR	DEPT	STATUS	HHMM	Carrier	Indicator	Operating	Carrier	Indicator	Operating	Prev	Next	(Y/N)	Region	Country	State	
1			=				ZZ				SIN	Y					

- C. All Carriers connecting onto ZZ going to SIN will not build globally.
- D. It is recommended to file the above suppression with Suppression Region/Country (geographical suppression) or with specific connecting stations instead of globally. As the carrier has flights to SIN from specific regions. Suggest the carrier to file either MCT 2, MCT 3, or MCT 4 instead of MCT 1.

	STAT	TION	CONNECTION	TIME		ARRIVAL CARF	RIER	D	EPARTURE CAP	RRIER	STAT	ΓΙΟΝ	SUPPRESSIONS			
MCT#	ARR	DEPT	STATUS	ннмм	Carrier	Codeshare Codeshare Carrier Indicator Operating		Carrier	Codeshare Indicator	Codeshare Operating	Prev	Next	Suppression Indicator (Y/N)	Region	Country	State
2			11					ZZ				SIN	Y	SWP		
3			11					ZZ				SIN	Y		AU	
4	SYD	SYD	Ш					ZZ				SIN	Y			