

TR-127 Dynamic Testing of Splitters and In-Line Filters with xDSL Transceivers

Issue: 1 Corrigendum 1 Issue Date: April 2010

© The Broadband Forum. All rights reserved.

Notice

The Broadband Forum is a non-profit corporation organized to create guidelines for broadband network system development and deployment. This Broadband Forum Technical Report has been approved by members of the Forum. This Broadband Forum Technical Report is not binding on the Broadband Forum, any of its members, or any developer or service provider. This Broadband Forum Technical Report is subject to change, but only with approval of members of the Forum. This Technical Report is copyrighted by the Broadband Forum, and all rights are reserved. Portions of this Technical Report may be copyrighted by Broadband Forum members.

This Broadband Forum Technical Report is provided AS IS, WITH ALL FAULTS. ANY PERSON HOLDING A COPYRIGHT IN THIS BROADBAND FORUM TECHNICAL REPORT, OR ANY PORTION THEREOF, DISCLAIMS TO THE FULLEST EXTENT PERMITTED BY LAW ANY REPRESENTATION OR WARRANTY, EXPRESS OR IMPLIED, INCLUDING, BUT NOT LIMITED TO, ANY WARRANTY:

- (A) OF ACCURACY, COMPLETENESS, MERCHANTABILITY, FITNESS FOR A PARTICULAR PURPOSE, NON-INFRINGEMENT, OR TITLE;
- (B) THAT THE CONTENTS OF THIS BROADBAND FORUM TECHNICAL REPORT ARE SUITABLE FOR ANY PURPOSE, EVEN IF THAT PURPOSE IS KNOWN TO THE COPYRIGHT HOLDER;
- (C) THAT THE IMPLEMENTATION OF THE CONTENTS OF THE TECHNICAL REPORT WILL NOT INFRINGE ANY THIRD PARTY PATENTS, COPYRIGHTS, TRADEMARKS OR OTHER RIGHTS.

By using this Broadband Forum Technical Report, users acknowledge that implementation may require licenses to patents. The Broadband Forum encourages but does not require its members to identify such patents. For a list of declarations made by Broadband Forum member companies, please see http://www.broadband-forum.org. No assurance is given that licenses to patents necessary to implement this Technical Report will be available for license at all or on reasonable and non-discriminatory terms.

ANY PERSON HOLDING A COPYRIGHT IN THIS BROADBAND FORUM TECHNICAL REPORT, OR ANY PORTION THEREOF, DISCLAIMS TO THE FULLEST EXTENT PERMITTED BY LAW (A) ANY LIABILITY (INCLUDING DIRECT, INDIRECT, SPECIAL, OR CONSEQUENTIAL DAMAGES UNDER ANY LEGAL THEORY) ARISING FROM OR RELATED TO THE USE OF OR RELIANCE UPON THIS TECHNICAL REPORT; AND (B) ANY OBLIGATION TO UPDATE OR CORRECT THIS TECHNICAL REPORT.

Broadband Forum Technical Reports may be copied, downloaded, stored on a server or otherwise redistributed in their entirety only, and may not be modified without the advance written permission of the Broadband Forum.

The text of this notice must be included in all copies of this Broadband Forum Technical Report.

Issue History

Issue Number	Issue Date	Issue Editor	Changes
1 Corrigendum 1	April 2010	Andre Holley,	Corrigenda items for TR-127
		Sparnex Instruments	Issue 1

Comments or questions about this Broadband Forum Technical Report should be directed to info@broadband-forum.org.

Editor	Andre Holley	Sparnex Instruments
T&I WG Chair	Les Brown	Lantiq
Vice Chairs	Lincoln Lavoie	UNH-IOL
	Massimo Sorbara	Ikanos
Chief Editor	Michael Hanrahan	Huawei Technologies

Т	able of Contents
E	XECUTIVE SUMMARY 5
1	PURPOSE
	1.1 PURPOSE
2	CORRECTION TO SECTION 2.2/TR-127
	2.1 ADD THE FOLLOWING REFERENCE FOR <i>ATIS-TRQ.10.2009</i> 7
3	ADD A NEW SECTION 6.1.1/TR-127
4	ADD NEW TEXT ABOVE NOTE 1 IN SECTION 6.2/TR-1279
5	REPLACE FIGURE 6-5/TR-12710
6	UPDATE SECTION 8.2.2/TR-127 11
7	REPLACE FIGURE 8-2/TR-127 12
8	REPLACE FIGURE 8-10/TR-127 AND ADD EXPLANATORY TEXT 13
9	CORRECTIONS TO SECTION 8.1.2/TR-12714

Executive Summary

The document contains corrections to TR-127 Issue 1.

1 Purpose

1.1 Purpose

The corrections specified in the following sections apply to TR-127 Issue 1.

2 Correction to Section 2.2/TR-127

2.1 Add the following reference for *ATIS-TRQ.10.2009*-

[8] <u>ATIS-</u> <u>TRQ.10.</u> <u>2009</u> <u>Splitters Used for Line Splitting</u> <u>ATIS Recommendation</u> <u>2009</u>

3 Add a new Section 6.1.1/TR-127

6.1.1 DC blocking capacitors as reference high pass filter for xDSL over POTS:

The splitter DUT can contain DC blocking capacitors as shown in figure 6.3. In that case a reference high pass filter SHALL be used in certain measurement cases in which all splitters are absent, e.g. in the calibration cases. E.g. in figure 6.5 there is a reference high pass. This reference high pass models the two optional DC blocking capacitors of the DUT.

For POTS the reference high pass is composed of two DC Blocking capacitors, with 5% tolerance on the absolute value and a matching better than 1%. For ADSL, ADSL2, ADSL2plus and VDSL2 over POTS the DC blocking capacitors are 120 nF each as defined in ETSI TS 101 952 and ATIS-TRQ.10.2009.

When the DUT does not contain DC blocking capacitors, the reference high pass SHALL NOT be used.

4 Add new text above Note 1 in Section 6.2/TR-127

When a calibration test set-up is used, which is shown below in the upper part of figure 6-5, no splitters are present in the test set-up. To correctly assess the system in the absence of the splitter low pass, the optional DC blocking capacitors SHALL be inserted in the xDSL signal path to correctly model the signal propagation. For this purpose a reference high pass was defined in section 6.1.1. The reference high pass contains two DC blocking capacitors with nominal values, when the splitter DUT contains the (optional) DC blocking capacitors also. The reference high pass SHALL NOT be used when the splitter DUT does not contain DC blocking capacitors.

5 Replace Figure 6-5/TR-127

Replace Figure 6-5/TR-127 with the following figure

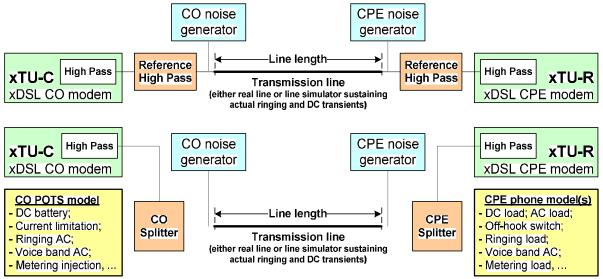


Figure 6-5: Double ended xDSL over POTS system interworking

6 Update Section 8.2.2/TR-127

8.2.2 Configuration

The set-up contains two xDSL transceivers, the loop or loop models, and the xDSL noise generators. Splitters, the CO POTS models, and the CPE phone model are not yet included except for two reference high pass filters. The loop or the loop simulator models SHALL remain the same for the rest of the tests in the remaining part of this chapter. To compensate the high pass in the splitter DUT, a reference high pass is included, as defined in section 6.1.1.

7 Replace Figure 8-2/TR-127

Replace Figure 8-2/TR-127 with the following figure

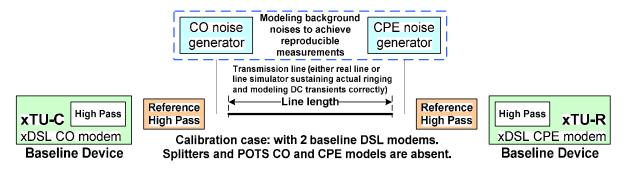
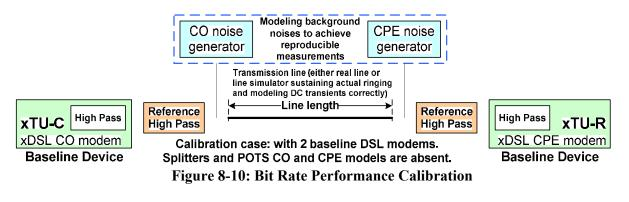


Figure 8-2: Calibration xDSL Baseline Test Procedure

8 Replace Figure 8-10/TR-127 and add explanatory text

Replace Figure 8-10/TR-127 with the following figure



To compensate the high pass in the splitter DUT, a reference high pass is included in the figure above, as defined in section 6.1.1. When the DUT does not contain DC blocking capacitors, because they are merged with the input impedance of the xDSL transceiver, the reference high pass SHALL NOT be used.

9 Corrections to Section 8.1.2/TR-127

8.1.2 General test configuration

The loop could also be terminated with CPE in-line filters. In this case it is mandatory that there are three in-line filters connected in parallel on the line side. The <u>DSL-POTS</u> ports <u>of the in-line filter</u> SHALL be terminated as follows: one with an off-hook impedance causing transients from on-hook to off-hook and back (Z_{trip}) and the other two in-line filters SHALL be terminated with on-hook impedance (Z_{ring}). Throughout this document wherever the term "CPE splitter lowpass" is used the term "CPE in-line filter" can be substituted. Optional tests with a single in-line filter terminated with a single off-hook impedance causing transients from on-hook to off-hook and back (Z_{trip}) can be performed.

End of Broadband Forum Technical Report TR-127