Contractual Compliance Quarterly Metrics



2018 Quarter One January - March 2018

Contractual Compliance Metrics

Global Metrics

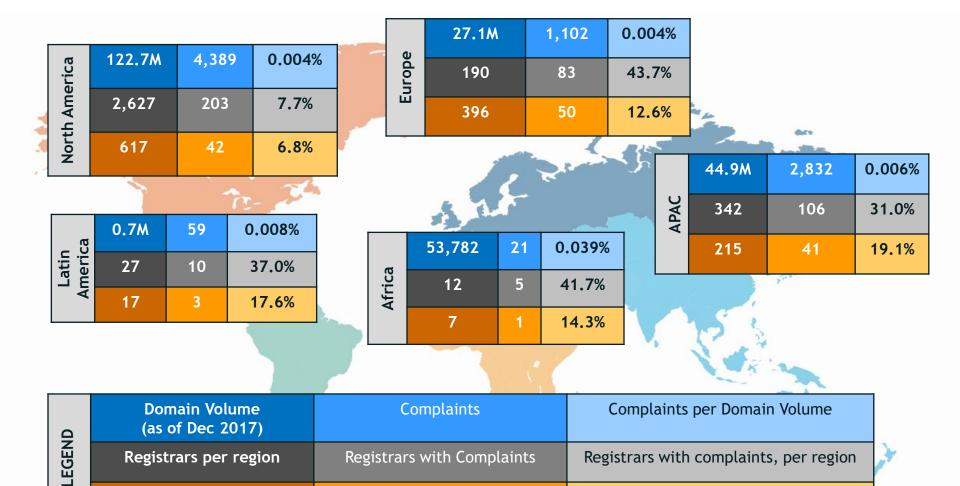
Registrar Metrics Registry Metrics



Global Metrics



Registrar and Registry Complaints by Region (January – March 2018)



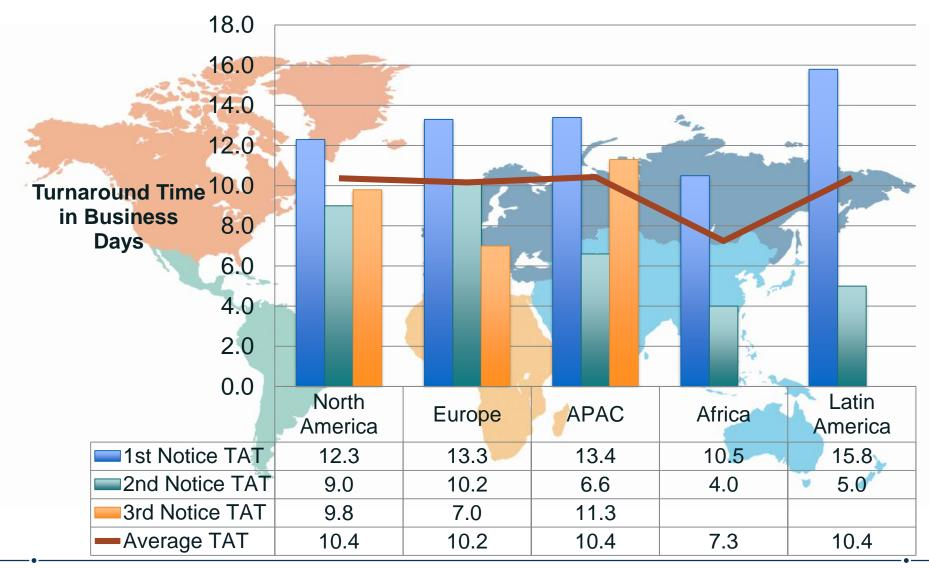
Registries with Complaints



Registries per region

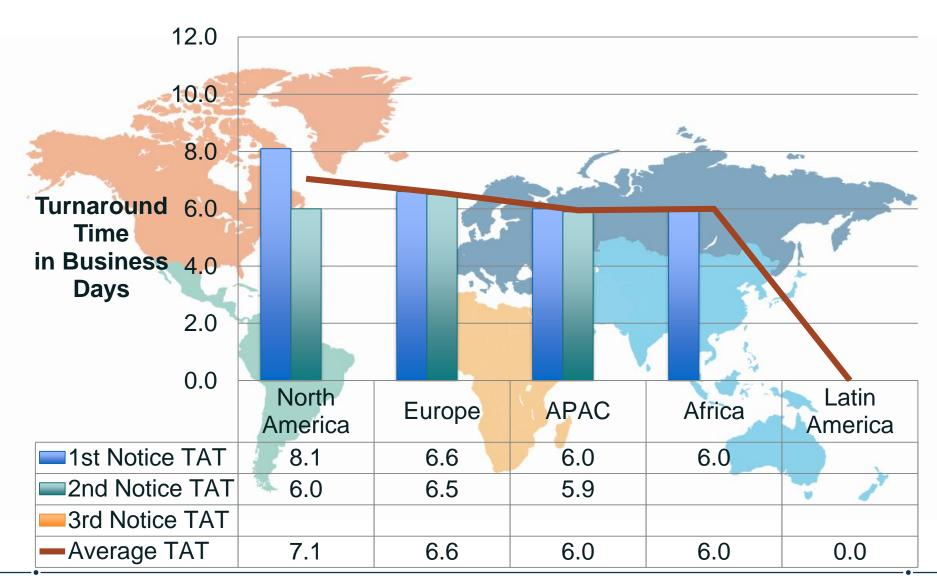
Registries with complaints, per region

Regional Registrar Turnaround Time (January – March 2018)





Regional Registry Turnaround Time (January – March 2018)



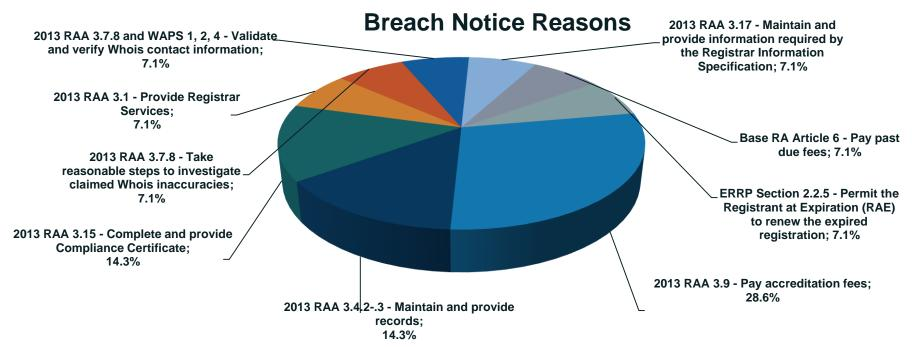


Global Formal Notice Activity (January – March 2018)

Notices	Quantity			
Breach	9			
Non-Renewal	0			
Suspension	0			
Termination	3			

Breach Notice Reason	Quantity		
Breach Notice Reasons	14		
Cured *	2		
 Not Cured 	12		

^{*} There were an additional 9 breach notices reasons that were sent in a previous period & **cured** in this period .





Global Formal Notice Trends (January – March 2018)



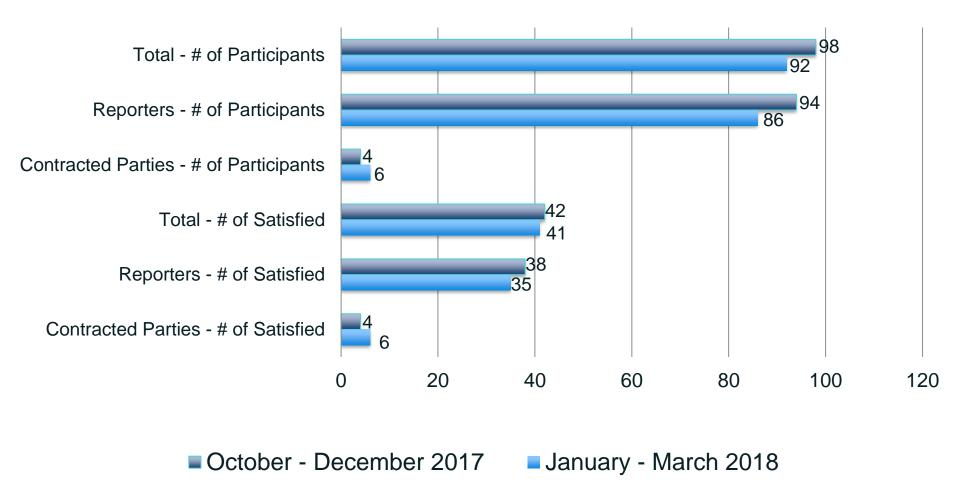


Complaint and Notice Volumes by Quarter

	Q4 2017 [Oct 17 – Dec 17]	Q1 2018 [Jan 18 – Mar 18]	
	Complaint Volume	Complaint Volume	
Registrar	14,237	9,092	
Registry	260	280	
Total New Complaints	14,497	9,372	
Total Prior Month(s) Carryover	6,294	6,470	
Total Complaints	20,791	15,842	
	Complaints Closed	Complaints Closed	
Volume Closed Before 1st Notice	6,981	7,122	
Total Closed	11,486	11,014	
	Formal Notices	Formal Notices	
Notice of Breach	9	9	
Contract Non-Renewal	0	0	
Notice of Suspension	1	0	
Notice of Termination	0	3	



Satisfaction Survey Results





Registrar Metrics

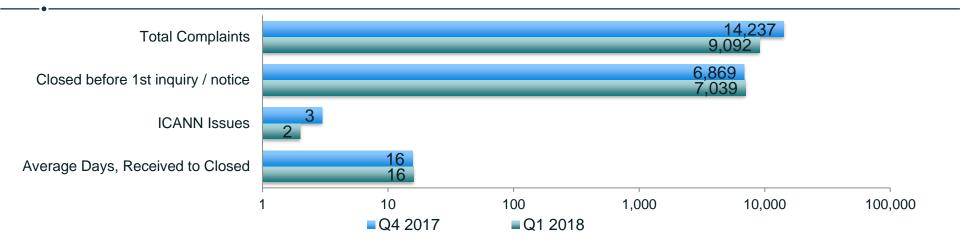


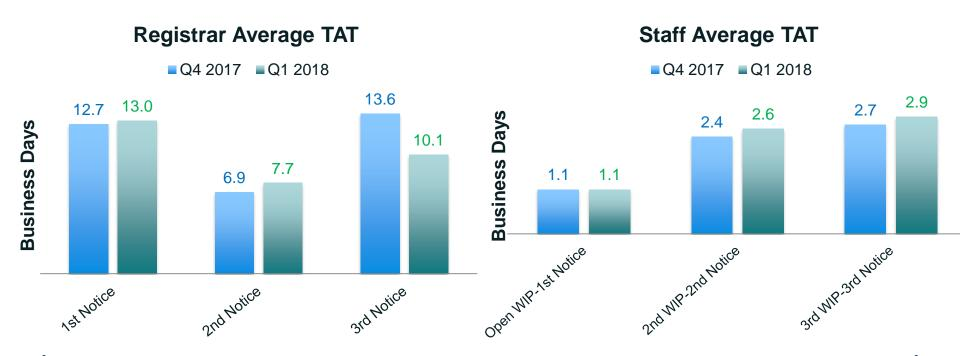
Registrar Complaint Types in Detail

Registrar Complaints	Quantity		Closed before 1st inquiry / notice		ICANN Issue	
	Q4 2017	Q1 2018	Q4 2017	Q1 2018	Q4 2017	Q1 2018
Abuse	183	151	103	111	0	0
CEO Certification	0	30		0		0
Customer Service	110	105	90	111	0	0
Data Escrow	31	37	1	1	0	1
Domain Deletion	245	232	217	241	0	0
Domain Name System Security Extensions (DNSSEC), Internationalized Domain Names (IDN), Internet Protocol Version 6 (IPv6)	6	11	5	10	0	0
Domain Renewal	202	215	162	196	0	0
Failure To Notify	16	9	15	9	0	0
Fees	13	8	2	2	0	0
Privacy/Proxy	21	16	17	10	0	0
Registrar Contact	36	38	32	33	0	0
Registrar Information Specification (RIS)	42	40	35	44	0	0
Registrar Other	8	6	0	0	0	0
Reseller Agreement	0	2	0	0	0	0
Transfer	1,199	1,329	945	1,141	0	0
Uniform Domain-Name Dispute- Resolution (UDRP)	45	54	29	35	0	
WHOIS Format	224	254	180	235	0	0
WHOIS Inaccuracy	11,575	6,365	4,826	4,664	3	1
WHOIS Quality Review	9	11	0	0	0	0
WHOIS Inaccuracy Bulk Submission	627	263	7	24	0	0
WHOIS Inaccuracy Individual submission	6,300	6,089	3,660	3,916	3	1
WHOIS Accuracy Reporting System (WHOIS ARS)		2	1,159	724	0	0
WHOIS Service Level Agreements	125	97	106	113	0	0
WHOIS Unavailable	156	93	104	83	0	0
Total	14,237	9,092	6,869	7,039	3	2



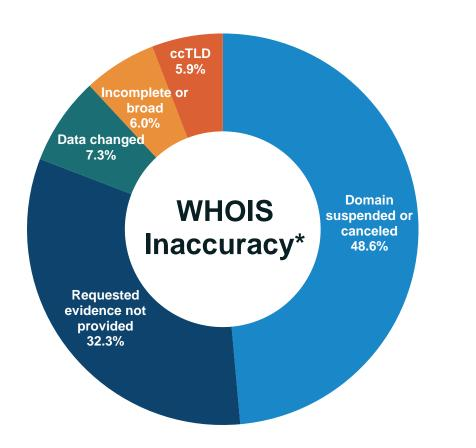
Registrar Complaint Volume and Turnaround Time (TAT)

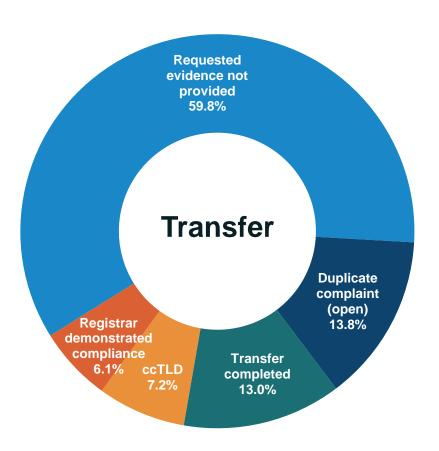






Registrar Complaint Types and Top Closure Reasons (January – March 2018)



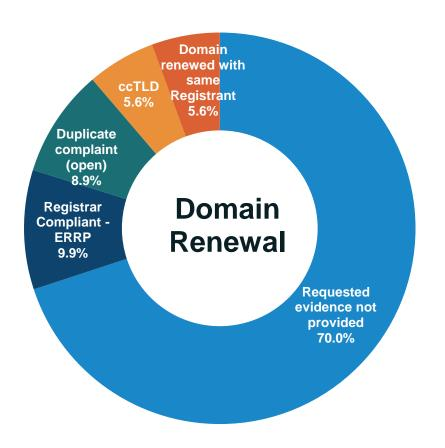


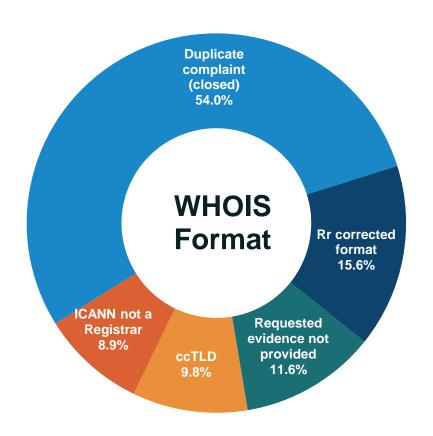
* Does not include "WHOIS Accuracy Reporting System"

Disclaimer: Due to rounding, percentages may not always add up to 100%.



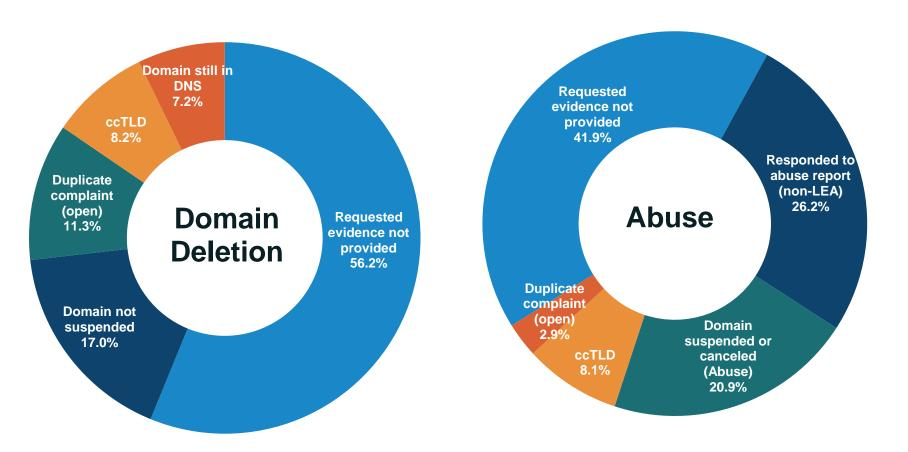
Registrar Complaint Types and Top Closure Reasons (January – March 2018)







Registrar Complaint Types and Top Closure Reasons (January – March 2018)





Registry Metrics

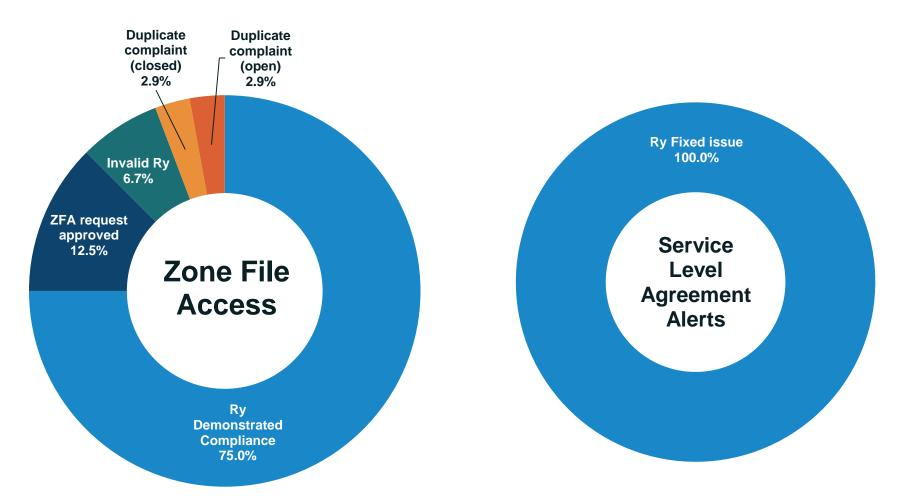


Registry Complaint Types in Detail

Registry Complaints	Quantity		Closed before 1st inquiry / notice		ICANN Issue	
	Q4 2017	Q1 2018	Q4 2017	Q1 2018	Q4 2017	Q1 2018
Abuse Contact Data	53	31	53	31	0	0
Bulk Registration Data Access	18	17	1	0		
Bulk Zone File Access (ZFA)	3	3	0	0	0	0
Claims Services	0	0	0	0	0	0
Code Of Conduct	2	29	2	1	0	0
Monthly Report	5	15	0	0	0	0
Public Interest Commitments (PIC)	0	1	0	0	0	0
Registration Restrictions Dispute Resolution Procedure	8	4	8	3	0	0
Registry Data Escrow	14	2	0	0	0	0
Registry Fees	0	12	0	0	0	0
Registry Other	26	11	19	2	0	0
Reserved Names/Controlled Interruption	12	6	8	3	0	0
Service Level Agreement	4	7	2	6	0	0
Service Level Agreement Alerts	7	28	0	0	0	0
Uniform Rapid Suspension (URS)	2	4	0	3	0	0
Wildcard Prohibition	1	1	0	0	0	0
Zone File Access	105	109	19	34	2	0
Total	260	280	112	83	2	0

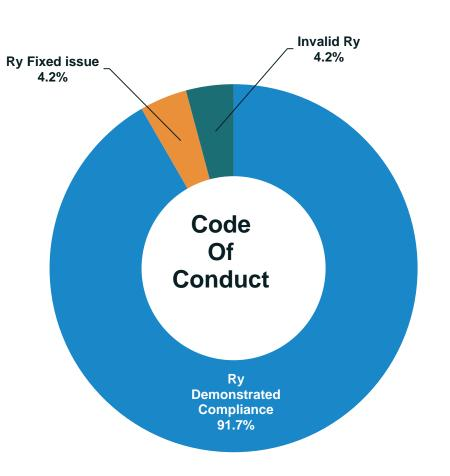


Registry Complaint Types and Top Closure Reasons (January – March 2018)





Registry Complaint Types and Top Closure Reasons (January – March 2018)







ICANN Contractual Compliance

Thank you for taking the time to review the Contractual Compliance Quarterly Metrics.

If you have any questions, email them to: compliance@icann.org

To learn more about the ICANN Contractual Compliance Quarterly Metrics, go to: <u>ICANN Contractual Compliance</u> Quarterly Metrics Explanation.

